

LOAD CHARTS for Use in CCO Written Examinations

LINK-BELT LATTICE BOOM TRUCK CRANE (LBT)

These charts have been adapted from the original manufacturer's charts for use in NCCCO Written Examinations.

These charts are not to be used for any other purpose.

© Copyright 2011 National Commission for the Certification of Crane Operators (NCCCO). All rights reserved. This document may not be reproduced in whole or in part without express written permission of the manufacturer and the consent of NCCCO.

HOLD HARMLESS/RELEASE AGREEMENT

The user of this publication for and in consideration of the assistance, cooperation, and information provided by the National Commission for the Certification of Crane Operators (NCCCO) in this publication, Mobile Crane Load Chart Manual, the receipt of which is acknowledged, does hereby and for all future time release and hold harmless from any liability, and forever discharge for itself, its administrators and assigns the said NCCCO from all and any manner of action or demands whatsoever in law, in admiralty, or in equity, which against NCCCO anyone ever had, now have, or which shall later be claimed. This Agreement relates specifically to any cause of action arising out of the publication, information provided, subsequent conduct, and any use of the information provided in this publication and related uses or demonstrations of skills, methods, and techniques cited in the publication. This mutually beneficial release and hold-harmless agreement may not be changed orally and exists in perpetuity. This publication is issued solely as a public service to improve the lifting industry and promote public safety.

NO WARRANTY

Information and materials provided in this *Mobile* Crane Load Chart Manual are provided "as is" without warranty of any kind, either express or implied, including without limitation warranties of merchantability, fitness for a particular purpose, and non-infringement. NCCCO specifically does not make any warranties or representations as to the accuracy or completeness of any such information and materials. Under no circumstances shall NCCCO be liable for any loss, damage, liability, or expense incurred or suffered which is claimed to have resulted from use of this publication, including without limitation, any fault, error, omission, interruption, or delay with respect thereto. Use of this publication is at user's sole risk. Under no circumstances, including, but not limited to, negligence, shall NCCCO be liable for any direct, indirect, incidental, special, or consequential damages, even if NCCCO has been advised of the possibility of such damages.

Copyright © 2011 by National Commission for the Certification of Crane Operators. All rights reserved. No part of this book may be reproduced or transmitted in any form or by any means, electronic or mechanical, including photocopying, recording, or by any information storage and retrieval system, without prior written permission from the publisher. For information, contact the publisher, the National Commission for the Certification of Crane Operators, at info@nccco.org.



Lattice Boom Crane Lifting Capacities

PCSA Class 12-821 Refer to notes page 12

Boom - Tube; 70" (1.77 m) wide, 62" (1.57 m) deep with open throat top section and 26' (7.92 m) live mast.

Jib - Tube; 36" (.91 m) wide, 30" (.76 m) deep.

Mounting - rubber tire mobile base: Link-Belt; 8x4 drive, 260" (6.60 m) wheelbase, 11' 0" (3.35 m) wide.

Counterweights:

"A" Upper - 23,000 lbs. (10 433 kg)
"AB" Upper - 42,330 lbs. (19 201 kg)
"ABC" Upper - 69,000 lbs. (31 298 kg)
"A" Bumper - 13,500 lbs. (6 124 kg)

Maximum boom or boom + jib machine on outriggers can lift off ground unassisted - without load

Crane must be equipped	Boom or				On Out	riggers			,
with the counterweights listed below when the	boom +			Over Rear				Over Side	
indicated boom or boom	lengths	Во	om	Вос	om + Jib	Вс	oom	Boo	om + Jib
+ jib lengths are used.	allowed	Feet	meters	Feet	meters	Feet	meters	Feet	meters
Ctwt. 0 + 0	Minimum	50	15.24	n/a	n/a	50	15.24	n/a	n/a
	Maximum	160	48.77	n/a	n/a	140	42.67	n/a	n/a
Ctwt. A + 0	Minimum	50	15.24	n/a	n/a	50	15.24	n/a	n/a
	Maximum	190	57.91	n/a	n/a	180	54.86	n/a	n/a
Ctwt. AB + 0	Minimum	50	15.24	n/a	n/a	50	15.24	n/a	n/a
	Maximum	220	67.06	n/a	n/a	200	60.96	n/a	n/a
Ctwt, AB + A	Minimum	50	15.24	n/a	n/a	50	15.24	n/a	n/a
	Maximum	240	73.15	n/a	n/a	210	64.01	n/a	n/a
Ctwt. ABC + 0	Minimum	50	15.24	50 + 30	15.24 + 9.14	50	15.24	50 + 30	15.24 + 9.14
	Maximum	240	73.15	210 + 70	64.01 + 21.34	240	73.15	200 + 70	60.96 + 21.34
Ctwt. ABC + A	Minimum	100	30.48	100 + 30	30.48 + 9.14	100	30.48	100 + 30	30.48 + 9.14
	Maximum	240	73.15	210 + 70	64.01 + 21.34	240	73.15	210 + 70	64.01 + 21.34

Maximum boom machine on tires can lift off ground unassisted - without load

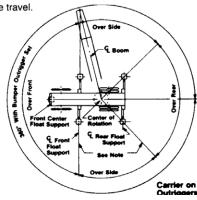
Crane must be equipped			On '	Tires	
with the counterweights listed below when the in-		Ove	r Rear	Over	Side
dicated boom lengths are	Boom	Вс	oom	Во	om
used.	lengths allowed	Feet	meters	Feet	meters
Ctwt. 0 + 0	Minimum	50	15.24	n/a	n/a
	Maximum	100	30.48	n/a	n/a
Ctwt. A + 0	Minimum	50	15.24	n/a	n/a
	Maximum	130	39.62	n/a	n/a
Ctwt. AB + 0	Minimum	50	15.24	n/a	n/a
	Maximum	160	48.77	n/a	n/a
Ctwt. AB + A	Minimum	50	15.24	n/a	n/a
	Maximum	180	54.86	n/a	n/a
Ctwt. ABC + 0	Minimum	50	15.24	n/a	n/a
	Maximum	190	57.91	n/a	n/a
Ctwt. ABC + A	Minimum	100	30.48	n/a	n/a
	Maximum	210	64.01	n/a	n/a

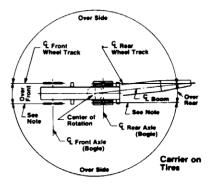
Note: See Operator's Manual for allowable jobsite travel.

Working Areas

 These lines determine the limiting position of any load for operation within working areas indicated.

Caution: This material is for reference only. Operator must refer to in-cab Crane Rating Manual to determine allowable machine lifting capacities and operating procedures.







Lift Crane Capacities - On Outriggers

Boom	700	Boom		Cap	Capacities (lbs.) - On	s (Ibs.) - On Outriggers	ers			Cal	pacities (lbs.) - On Out	Capacities (lbs.) - On Outriggers	ers	
Thora L	Dadine	- aloud	0+0	0 + "4"	"AR" + O	"AB" + "A"	"ABC" + 0	"ABC" + "A"	0+0	"A" + 0	"AB" + 0	"AB" + "A"	"ABC" + 0	"ABC" + "A"
(#.)	(ft.)	(degree)	ctwt.	ctwt.		ctwt.	ctwt.	ctwt.	ctwt.	ctwt.	ctwt.	ctwt.	ctwt.	ctwt.
	10	82.0	:	:	;	:	:	;	:	:	;	300,000*	:	;
32,⊙	15	72.9	1	1	1	1	1	;	;	;	i	206,900*	i	:
(10.67 m)	3 8	63.2 17.6	; ;	: :	1 1	: :	: :	1 1	1 :	: :	i :	63,900*	: ;	: :
	12	79.6	213.200*	234.100*	250,000*	250,000*	250,000*	•	213,200*	234,100*	250,000*	250,000*	250,000*	•
	13	78.4	197,900*	217,400*	236,300*	236,300*	249,600*	•	197,900*	217,400*	236,300*	236,300*	249,600*	C
	14	77.2	184,500*	202,800*	220,500*	220,500*	237,600*		184,500*	202,800*	220,500*	220,500*	237,600*	
	5	76.1	172,900*	190,000*	206,600*	206,600*	226,600*		172,900*	190,000	206,600*	206,600	226,600	
	2 2	72.7	153 300*	168 600*	183 300*	183 300*	201,700		149 700	168 600*	183 300*	183 300*	201,700	
20,	- @	72.5	145,100*	159,500*	173,600*	173,600*	191,000		129,100	159,500*	173,600*	173,600*	191,000*	
(15.24 m)	16	71.3	129,200	151,400*	164,700*	164,700*	181,200*		113,300	151,400*	164,700*	164,700*	181,200*	
	8	70.1	115,800	144,000*	156,700*	156,700*	172,500*		100,900	144,000*	156,700*	156,700*	172,500*	
	52	63.8	75,500	105,900	125,800"	125,800*	138,500		64,400	96,400	125,500	125,800	138,500	
	32.5	50.1	43.300	61.500	78,000	*89,500	98.700*		36,000	55,000	72,200	77,100	94,600	
	40	42.2	35,200	50,400	64,200	77,600	82,100		29,000	44,800	59,100	63,200	77,700	
	20	19.8	25,000	36,400	46,700	50,400*	50,400*		20,200	32,000	42,700	45,700	50,400*	
	13	80.0	.008'361	211,300*	229,600*	.009'6ZZ	237,200*		192,300*	211,300*	229,600*	*229,600	237,200*	
	4	79.4	184,200*	202,400*	220,000*	220,000*	234,200*		184,200*	202,400*	220,000*	220,000*	234,200*	
	15	78.4	172,600*	189,600*	206,100	206,100*	226,000*		172,600*	189,600*	206,100*	206,100*	226,000*	
	9 !	77.4	162,200*	178,400*	194,000	194,000	213,300		162,200	1/8,400°	194,000	194,000	213,300	
	7 2	75.5	133,100	159,300	173 300*	173 300*	190,600*		130,000	159 300*	173 300*	173 300*	190,600*	
,09	0	74.5	129.900	151,200*	164,400*	164,400*	180,900*		114,000	151,200*	164,400*	164,400*	180,900*	
(18.29 m)	ଷ	73.5	116,400	143,800*	156,500*	156,500*	172,200*	ΑN	101,600	143,800*	156,500*	156,500*	172,200*	N/A
	52	68.4	75,900	106,300	125,600*	125,600*	138,300*		64,900	96,900	125,600*	125,600*	138,300*	
	S %	57.7	55,700	61 800	78 300	89 400*	98,600*		36,300	55 300	72.400	77 300	94 900	
	8 6	51.9	35,400	50,600	64.400	77,800*	82.300		29,200	45,100	59,300	63,400	77,900	
	20	38.4	25,200	36,600	46,900	57,100	60,400		20,500	32,300	43,000	46,000	26,900	
	09	18.1	19,000	28,100	36,400	41,500*	41,500*		15,200	24,600	33,100	35,500	41,500*	
	15	80.0	171,600*	188,500*	204,900*	204,900*	211,100*		171,600*	188,500*	204,900*	204,900*	211,100*	
•	16	79.3	162,500*	178,600*	194,100*	194,100*	207,800*		162,400*	178,600*	194,100*	194,100*	207,800*	
	17	78.4	153,300*	168,500*	183,200*	183,200	190,800*		153,000	168,500	183,200	183,200	190,800*	
	5 6	7.97	131,500	151,400*	164,600*	164,600*	181,100*		115,800	151,400*	164,600*	164,600*	181,100*	
70,	ឧ	75.9	117,800	144,000*	156,700*	156,700*	172,400*		103,100	144,000*	156,700*	156,700*	172,400*	
(21.34 m)	52 52	71.6	76,900	107,200	125,800*	125,800*	138,500*		65,900	97,800	125,800*	125,800*	138,500*	
	S %	5. VO	26,400	62 300	78,800	89 500*	98 700*		36 900	55 800	73,000	77 900	95 400	
	3 4	58.0	35,900	51,000	64,800	*006,77	82,700		29,700	45,400	59,800	63,800	78,400	
	22	47.8	25,500	37,000	47,200	57,400	60,700		20,900	32,600	43,300	46,300	57,200	0 0 0 0 0 0 0 0 0 0 0 0 0 0 0 0 0 0 0
	99	35.4	19,400	28,400	36,700	44,800	47,500		15,500	24,900	33,400	35,900	44,600	
	20	16.7	15,100	22,700	29,600	36,300	38,600		11,900	19,700	26,800	28,800	36,100	
	17	80.0	154,200*	169,500*	184,200*	184,200*	188,500*		154,200*	169,500*	184,200*	184,200*	188,500*	
	17	79.9	152,900*	168,000*	182,600*	182,600*	187,900*		152,900*	168,000*	182,600*	182,600*	187,900*	
.08	18	79.2	144,600*	159,000*	172,900*	172,900*	185,000*		132,400	159,000*	172,900*	172,900*	185,000	
(24.38 m)	<u> </u>	77.7	131,800	150,900	164,100*	164,100-	180,500		116,100	150,900	164,100	164,100	180,500	
	2 2	774.0	77,000	107 300	125,400*	125,400*	138 100*	*	9,400	98,000	125 400*	125 400*	138 100*	*
	3	2.5	2001	200' 101	20, 102	201,101	2011		200,000				200	

Lift Crane Capacities - On Outriggers

Boom Load Length Radius (ft.) (ft.) (ft.) (ft.) 30 80' 45 80' 45 80' 70 80' 70 80' 70 80'	Angle (degree) (degree) (degree) (degree) (70.2 86.4 44.5 84.6 79.1 79.1 75.8 775.8	0+0 ctwr. 56,400 44,100 35,500 115,300 12,100 12,100 132,000 118,200 77,000 56,400 15,100 118,200 118,	Cap Ctwt. 79,200 62,300 51,000 36,900 22,700 18,600	AB" + 0 "AB"	Capacitles (Ibs.) - On Outriggers Over Rear "AB" + O "AB" + "A" " ctwt. ctwt.		"ABC" + "A" ctwt.	0+0 ctwt.	.A" + 0 ctwt.	Capacities (lbs.) - On Outriggers 360 Degree Rotation "AB" + 0 "AB" + "A" ctwt.	e Rotation "AB" + "A" ctwt.	"ABC" + 0 ctwt.	"ABC" + "A" ctwt.
	Angle (degree) 70.2 66.4 66.4 55.4 62.4 33.1 15.6 80.0 79.7 79.7 79.7 79.7 79.7 79.7 79.7 7	0+0 ctwt. 56,400 35,900 23,500 19,300 11,100 13,000 118,20	*A* + 0 ctwt. 79,200 62,300 51,000 36,900 28,400 22,700 18,600	+ + 1 1	"AB" + "A" ctwt.	"ABC" + 0 ctwt.	"ABC" + "A" ctwt.	0+0 ctwt.	"A" + 0 ctwt.	"AB" + 0 ctwt.	"AB" + "A" ctwt.	"ABC" + 0 ctwt.	"ABC" + "A" ctwt.
	702 702 66.4 66.4 66.4 44.5 33.1 15.6 80.0 79.7 79	56,400 35,900 25,500 19,300 12,100 12,100 132,000 132,000 118,200 118,	ctwt. 79,200 62,300 51,000 36,900 22,400 18,600 18,600	ctwt. 99,700	ctwt.	ctwt.	ctwt.	ctwt.	ctwt.	ctwt.	ctwt.	ctwt.	ctwt.
	70.2 6624 6624 74.5 33.1 79.7 79.7 70.7 70.7 70.7 70.7 70.7 70.7	56,400 35,900 19,300 11,100 12,100 12,100 13,000 13,000 118,20	79.200 62,300 51,000 36,900 28,400 22,700 18,600	99,700			;	47.700				115.100*	
	662.4 4.45.0 622.4 4.45.0 33.1 7.67 7.68 7.75.8 6.93.1 7 7 8 7 8 8 8 8 8 8 8 8 8 8 8 8 8 8 8	14,100 35,900 19,300 15,100 12,100 132,000 118,200 77,000 56,400 16,200 16,200 17,000 56,400 16,200 16,200 16,200 17,000 16,200 16,200 17,000 16,200 16,200 16,200 17,000 16,200	51,000 36,900 28,400 22,700 18,600	78.700	104,400	115,100*		*****	71,500	93,000	99,200		!
	662.4 4.44.5 33.1 7.9.7 7.5.8 7.7.8 6.83.7 7 7 8 7 8 8 7 8 8 8 8 8 8 8 8 8 8 8 8	25,900 19,500 12,100 12,100 132,000 118,200 118,200 118,200 118,200 118,200 118,200 118,200 118,200 118,200 118,200 118,200 119,200 119,200 115,100 115,100	28,900 28,900 22,700 18,600	20,100	89,200*	98,400*	1	36,900	55,800	73,000	77,900	95,400	1
	23.1 23.1 25.2 27.2 27.2 27.2 27.2 27.2 27.2 27.2	19,300 15,100 12,100 132,000 118,200 77,000 55,400 55,400 19,200 15,200 15,200 15,200 15,000 15,000 15,000 15,000	28,400 22,700 18,600	64,800	77,600	82,700	;	29,700	45,400	29,700	63,800	78,300	1
	33.1 15.6 80.0 79.7 75.8 775.8 66.7 75.8 66.7 75.8 66.7 75.8 75.9 75.7 75.8 75.7 75.8 75.7 75.8 75.7 75.8 75.7 75.8 75.7 75.8 75.7 75.7	15,100 138,600 132,000 118,200 118,200 118,200 44,100 35,400 19,500 9,700	18,600	36,700	57,300	90,700	•	20,900	32,600	43,300	46,200	57,100	
	75.6 79.7 75.8 77.5 77.5 86.7 77.5 86.7 7.0 86.7 7.0 86.7 7.0 86.7 1.1 8.1 8.1 8.5 7.7 8.5 8.5 7.7 8.5 8.7 7.7 8.5 7.7 8.7 7.7 8.7 7.7 8.7 7.7 8.7 7.7 8.7 7.7 8.7 7.7 8.7 7.7 8.7 7.7 8.7 7.7 8.7 7.7 8.7 7.7 8.7 8	12.100 138,600 132,000 118,200 77,000 56,400 44,100 35,800 25,400 19,200 115,100 12,000 9,700	18,600	29,600	36.300	38,600		11 900	19,800	26,800	28,800	36,100	1 1
	80.0 7.9.7 7.5.8 7.7.8 6.9.1 6.9.7 7.5.8 6.5.7 7.0.7 7.0.7 31.1 14.7	138,600 132,000 118,200 77,000 56,400 44,100 35,800 25,400 19,200 15,100 15,100 12,000 9,700	153.700*	24,500	30,300	32,200		9,300	16,000	22,100	23,800	30,000	1
	79.7 79.1 72.8 72.5 69.1 69.7 50.7 50.7 31.1	132,000 118,200 77,000 56,400 35,800 25,400 19,200 12,000 9,700	********	167,100*	167,100*	169,300*	:	122.800	153,700*	167,100*	167,100*	169,300*	:
	79.1 72.5 69.1 65.7 65.7 50.7 41.8 31.1	118,200 77,000 56,400 44,100 35,800 25,400 19,200 15,100 15,100 9,700	150,400*	163,500*	163,500*	168,300*	ł	116,400	150.400*	163,500*	163,500*	168,300*	ł
	75.8 72.5 69.1 65.7 58.5 50.7 41.8 31.1	77,000 56,400 44,100 35,800 25,400 19,200 15,100 12,000 9,700	143,000*	155,700*	155,700*	166,200*		103,700	143,000	155,700*	155,700*	166,200*	1
	2.55 68.5.7 58.5.7 50.7 7.1.1 14.7	56,400 44,100 35,800 25,400 15,100 12,000 9,700	107,300	125,000*	125,000*	137,600	*	66,100	98,000	125,000*	125,000*	137,600*	1
	88.5 50.7 41.8 31.1	25,400 25,400 19,200 15,100 12,000 9,700	79,100	99,700	104,000	114,600	1	47,700	71,500	93,000	99,200	114,700	ł
	31.1 31.1 14.7	25,400 19,200 15,100 12,000 9,700	62,200	78,700	88,900	98,000	ŧ	36,900	55,800	72,900	77,800	95,300	ŧ
00 0 0 0 0 0 0 0 0 0 0 0 0 0 0 0 0 0 0	31.1	19,200 15,100 12,000 9,700	36,800	47,000	77,300	82,500	1 3	20,600	45,300	28,800	93,700	22,870	1 3
0,488 %	31.1	15,100 12,000 9,700	28,300	36,600	44 700	47.300	1	15 400	24 700	33,200	35,700	97,000	1 1
08	14.7	12,000 9,700	22.600	29.500	36,200	38,500	•	11.800	19.700	26.700	28,700	35.900	1
06	14.7	9,700	18.600	24,400	30,200	32.100	ı	9.300	16,000	22,000	23,700	29.900	
	0 00		15,400	20,600	25,600	27,300	1	7,300	13,100	18,400	20,000	25,300	ı
50	0.00	114,500	140,300*	152.800*	152.800*	153.300*	153.300*	100.300	140.300*	152.800*	152.800*	153,300*	153.300*
52	77.3	000'22	107,300	124,500*	124,500*	137,100*	137,100*	66,100	000'86	124,500*	124,500*	137,100*	137,100*
ၕ	74.3	26,300	79,000	009'66	103,600*	114,200*	114,200*	47,600	71,400	92,900	99,100	114,200*	114,200*
<u>ج</u>	71.3	44,000	62,100	78,500	88,500	.009'.	•009'46	36,800	55,700	72,800	77,700	95,200	.009'.
100 (m of 00)	200.0	9,48	20,800	64,600	76,900-	82,400	85,100	29,500	45,200	29,500	63,600	78,100	82,200
	55.3	19 100	36,700	36.400	57,000	47 100	67,200	15.200	32,300	23 400	35,500	26,900	29,900
8 8	47.9	14,900	22.500	29.300	36.100	38.300	45.100	11,700	19.500	26.500	28.500	35.800	37.800
8	39.6	11,900	18,400	24,200	30,000	32,000	37,800	9,100	15,800	21,900	23,500	29,700	31,500
8	29.5	009'6	15,300	20,500	25,500	27,200	32,200	7,200	13,000	18,400	19,900	25,200	26,700
100	14.0	7,800	12,900	17,500	22,000	23,400	25,400*	2,600	10,800	15,500	16,900	21,700	23,000
22	80.0	97.200	129,000*	139,600*	139,600*	139.600*	139.600*	84.500	124.500	139.600*	139,600*	139,600*	139,600*
52	78.4	27,000	107,300	124,000*	124,000*	134,000*	134,000*	66,100	98,000	124,000*	124,000*	134,000*	134,000*
8	75.8	56,300	78,900	99,500	103,200*	113,700*	113,700*	47,500	71,300	92,800	000'66	113,700*	113,700*
98	73.1	43,900	62,000	78,400	88,100	97,200*	97,200*	36,700	25,600	72,600	77,600	95,000	97,200
110	64.7	35,500	36,500	46 700	76,500-	82,300	84,700	20,400	32,200	28,400	45,800	56.700	82,000
3 m)	58.8	18,900	27,900	36,200	44,300	46,900	54,700*	15,100	24.400	32,900	35,400	44.100	46,400
۶	52.4	14,700	22,300	29,100	35,900	38,100	44,900	11,500	19,400	26,300	28,300	35,600	37,600
8 8	45.5	11,700	18,200	24,000	29,800	31,800	37,500	8,900	15,700	21,700	23,300	29,500	31,300
8 5	28.5	7 700	12,200	17 300	21,800	23.300	32,100 27,800	005.4	2,300	15.400	16,800	21 600	22,800
110	13.3	6,200	10,800	14,900	19,000	20,300	22,400*	4,200	8,900	13,200	14,400	18,700	19,900
24	80.0	84.300	117.100	126.700*	126.700*	126 700*	126 700*	72 600	107.500	126.700*	126.700*	126,700*	126.700*
52	79.4	76.900	107.200	123,500*	123,500*	125,100*	125.100*	66.100	97.900	123.500*	123,500*	125.100*	125,100*
ဆ	0.77	56,200	78,800	99,300	102,700*	113,300*	113,300*	47,400	71,200	92,700	006'86	113,300*	113,300*
	74.5	43,800	61,900	78,200	87,700*	-008'96	.008'96	36,600	55,400	72,500	77,400	94,800	. 008'96
(36.58 m) 40	72.0	35,400	50,400	64,200	76,100*	82,100	84,300	29,300	44,900	59,200	63,300	77,700	81,800
នន	6.99	24,900	36,300	46,500	26,600	000'09	.005'99	20,300	32,000	42,700	45,600	56,500	59,500
3.8	61.6	18,700	27,700	36,000	94,100	46,600	54,400	14,900	24,200	32,700	35,200	43,900	46,100
2 8	50.1	1.500	18,000	23.800	33,800 29,600	31.500	37.300	8.700	15.500	21.500	23.100	29.300	31.100
			1112		222,02		2221.2						



Lift Crane Capacities - On Outriggers

Room	000	Boom		Cap	Capacities (lbs.) - O	(lbs.) - On Outriggers	ırs			Сар	Capacities (lbs.) - On Outriggers 360 Degree Rotation	- On Outrigg	ers	
Length	Badius	Andle	0+0	"A" + 0	"AB" + 0	"AB" + "A"	"ABC" + 0	"ABC" + "A"	0+0	"A" + 0	"AB" + 0	"AB" + "A"	"ABC" + 0	"ABC" + "A"
(ft.)	(ft.)	(degree)	ctwt.	ctwt.	انے ا		ctwt.	ان-	ctwt.	ctwt.	ctwt.	ctwt.	ctwt.	ctwt.
	06	43.5	9,200	14,900	20,100	25,100	26,800	31,800	6,800	12,700	18,000	19,500	24,800	26,300
120	100	36.0	7,500	12,500	17,100	21,600	23,000	27,500	5,300	10,500	15,200	16,600	21,400	22,600
(36.58 m)	110	26.9 12.7	6,000	10,600 9,000	14,700 12,700	18,800 16,400	20,100 17,700	24,100 19,500*	3,000	8,800 7,300	11,200	12,300	16,200	17,300
	96	80.0	74 000	103 200	116,000*	116.000*	116.000*	116.000*	63.500	94.200	116.000*	116.000*	116,000*	116,000*
•	8 8	78.0	26,000	78.700	99,200	102,200*	110,200*	110,200*	47,300	71,100	92,500	98,700	110,200*	110,200*
	35	75.7	43,600	61,700	78,100	87,200*	. 00€′96	*00E'96	36,400	55,300	72,300	77,200	94,700	*008,30
	4	73.4	35,200	50,200	64,000	75,700*	81,900	*83,800*	29,100	44,900	29,000	63,100	27,600	81,600
	20	68.8	24,700	36,100	46,300	56,400	59,800	£66,100*	20,200	31,800	42,500	45,300	56,300	59,300
130	9	64.0	18,500	27,500	35,800	43,900	46,400	54,000*	14,700	24,000	32,500	34,900	43,600	45,900
(39.62 m)	0.0	59.0	14,300	21,900	28,700	35,400	37,700	44,400	11,100	18,900	25,900	27,900	35,100	37,200
	3 8	53.7	11,300	17,800	23,600	29,400	005,15	37,100	0,000	10,200	17 000	10,200	29,100	36,400
	3 5	48.0	0000	14,700	006,81	24,800	000000	31,600	0,000	10,200	15,000	18,300	21.200	22,100
	3 5	24.6	002,7	2,300	10,900	18 600	10 000	000,12	2000	00000	12,000	14,000	18 300	19 500
	120	25.8	2,900	8,800	12.600	16.200	17.500	21.200	2,900	7.100	11,000	12,100	16,000	17,100
	130	12.2	3,600	7,400	10,900	14,300	15,400	17,000*	1	5,900	9,400	10,400	14,100	15,100
	22	0 08	65 900	92 000	105 500*	105 500*	105 500*	105.500*	56 100	83.800	105.500*	105.500*	105.500*	105.500*
•	3 8	28.0	55 900	78 500	000 66	101 800*	102.900*	102.900*	47.200	70,900	92,400	98,600	102,900*	102,900*
	35	76.8	43.400	61,500	77,900	\$6,800*	95,800*	95,800*	36,300	55,100	72,200	77,100	94,500	95,800*
	40	74.7	35,000	20,000	63,800	75,300*	81,600	83,400*	28,900	44,700	58,800	62,900	77,300	81,400
	20	70.4	24,500	35,900	46,000	56,200	59,500	£8,700*	20,000	31,600	42,300	45,100	26,000	59,100
	8	0.99	18,300	27,300	35,500	43,600	46,200	£3,600*	14,500	23,700	32,300	34,700	43,400	45,700
140	2	61.4	14,100	21,700	28,400	35,200	37,400	44,200	10,900	18,700	25,600	27,700	34,900	36,900
(42.67 m)	8	999	11,000	17,600	23,300	29,100	31,000	36,800	8,300	15,000	21,100	22,600	28,800	30,600
	8 8	51.6	8,800	14,500	19,700	24,600	26,200	31,300	6,300	000,51	000,71	19,000	200,900	22,800
	3 5	40.1	7,000	10,100	14 300	18 300	19 700	23,600	3,600	8 300	12,600	13.800	18,100	19.300
	120	33.3	4,400	8,600	12,300	16,000	17,200	20,900	2,600	006'9	10,700	11,800	15,800	16,900
	130	24.8	3,400	7,200	10,700	14,100	15,200	18,600	-	5,700	9,200	10,200	13,800	14,900
	140	11.8	2,600	6,100	9,300	12,400	13,400	14,800*	:	4,700	7,900	8,900	12,200	13,100
	29	80.0	59,100	82,900	*007,96	*002,96	*002'96	*002'96	50,100	75,100	*002'96	*002'96	*002'96	*002,96
	ၕ	79.6	55,800	78,400	. 000'96	*000,96	.000'96	*000,9e	47,100	70,800	92,200	*000,96	*000,9e	*000,9e
•	35	77.7	43,300	61,300	77,700	*86,400	91,800*	•1 800	36,100	55,000	72,000	76,900	91,800*	91,800*
	40	75.7	34,800	49,800	63,600	74,800*	81,400	83,000*	28,700	44,500	58,600	62,700	77,100	81,200
	2 2	7.17	24,200	35,600	45,800	25,900	39,300	52,000	14 300	23,500	32,100	34 500	33,600	36,900
150	8 8	63.4	13,800	21.500	28,200	34 900	37 200	43 900	10,500	18 500	25,400	27 400	34.700	36.700
(45.72 m)	80	59.1	10.800	17,300	23.100	28,800	30,800	36,600	8,000	14,800	20,800	22,400	28,600	30,300
	8	54.5	8,500	14,200	19,400	24,300	26,000	31,100	6,100	12,000	17,300	18,800	24,000	25,600
_	100	49.7	6,700	11,800	16,400	20,900	22,400	26,800	4,600	008'6	14,500	15,900	20,700	22,000
	110	44.5	5,300	006'6	14,000	18,100	19,400	23,300	3,400	8,100	12,300	13,500	17,800	19,100
_	120	38.7	4,200	8,300	12,100	15,800	17,000	20,700	2,400	009'9	10,500	11,600	15,500	16,600
	30	32.1	3,200	2,000	10,400	13,800	14,900	18,300	-	5,400	9,000	10,000	13,600	14,600
•	047	24.0	2,300	006.6	9,000	2,200	13,200	*009 C+	:	3,400	00,700	9,600	10,500	11,400
	061	4.11	;	4,300	008,7	10,700	00/11	12,800	:	3,600	0,00,0	7,400	006,01	004,11
	31	80.0	53,300	75,100	*000*	*000*8	*000	*000,88	45,000	67,800	*000,88	*000,88	*000,88	*000,88
160'	35	78.4	43,100	61,200	22,500	85,200*	85,200*	85,200*	36,000	54,800	71,800	76,700	85,200*	85,200*
(48.77 m)	40	9.92	34,600	49,600	63,400	74,400*	81,200	.000.	28,500	44,400	58,400	62,500	76,900	81,000
	20	72.9	24,000	35,400	45,500	55,700	59,100	64,900*	19,500	31,100	41,800	44,900	25,600	58,600
	2	1.60	17,900	75,6VU	20,000	43,200	45,000	00,50	14,100	73,300	000,15	34,200	46,300	43,100

Lift Crane Capacities - On Outriggers

Capacities (182) - On															
Mail	0	-	0		Cap		- On Outrigge Beer	sis			Car	Sacifies (IDS.)	- On Outrigge • Rotation	SL	
	l enoth	Radius	Angle	0+0	+	1 +	+ m	Г	"ABC" + "A"	0+0	"A" + 0	"AB" + 0	"AB" + "A"	"ABC" + 0	"ABC" + "A"
7.0 6.5 1.0 2.0 2.0 2.0 2.0 0.0 <th>(H.)</th> <th>(#</th> <th>(degree)</th> <th>ctwt.</th> <th>· 🗲</th> <th>ب</th> <th>· 5</th> <th>\neg</th> <th>ctwt.</th> <th>ctwt.</th> <th>ctwt.</th> <th>ctwt.</th> <th>ctwt.</th> <th>ctwt.</th> <th>ctwt.</th>	(H.)	(#	(degree)	ctwt.	· 🗲	ب	· 5	\neg	ctwt.	ctwt.	ctwt.	ctwt.	ctwt.	ctwt.	ctwt.
80 61 11,000 12,000 25,000 36,500 14,000 17,000 22,000 26,000 14,000 17,000 20,000 26,000 14,000 17,000		70	65.2	13.600	21 200	27.900	34.700	36.900	43.700	10.400	18,200	25,100	27,100	34,400	36,400
100 57.0 6.500 14,000 19,200 22,000 26,000 14,000 17,000 110 6420 5,500 14,000 15,200 26,000 14,000 17,000 110 4420 5,500 15,000 <td></td> <td>8</td> <td>61.2</td> <td>10,500</td> <td>17,100</td> <td>22,800</td> <td>28,600</td> <td>30,500</td> <td>36,300</td> <td>7,800</td> <td>14,500</td> <td>20,600</td> <td>22,300</td> <td>28,300</td> <td>30,000</td>		8	61.2	10,500	17,100	22,800	28,600	30,500	36,300	7,800	14,500	20,600	22,300	28,300	30,000
100 827 8500 11800 15200 23,100 3,100 14,200 14,		8	57.0	8,300	14,000	19,200	24,000	25,700	30,800	5,800	11,700	17,000	18,500	23,800	25,300
110 4450 5100 6100 11500 1		8	52.7	6,500	11,600	16,200	20,700	22,200	26,500	4,300	9,500	14,300	15,600	20,400	21,800
150 154 2,100 6,100 1,100 1,100 1,110	160	9	48.0	5,100	9,600	13,800	17,800	19,200	23,100	3,100	7,800	000,000	13,300	000,71	0,000
1.0 2.74 2.500 5.000 10.500 17.500	(48.77 m)	120	43.0	3,900	8,000	11,800	15,500	16,700	20,400	, 100 ,	0,400	0,200	002,0	13,300	0,40
150 25.1 2.100 1.000 1.0500 1.1400 1.1400 1.1400 1.1500 1.1400 1.1400 1.1500 1.1400 1.1400 1.1500 1.1400		9	37.4	2,900	9,00	002,01	3,500	7,700	9,100	:	0000	2,400	400	11 700	12,600
1, 1, 1, 1, 1, 1, 1, 1, 1, 1, 1, 1, 1,		5 5	31.1	31,2	20,000	2,800	005.01	11 500	14 400		3300	6.300	7.200	10,300	11,200
32 60.0 61.000 61.000 61.000 61.000 61.000 61.000 71.000		160	110	l	3.800	6,500	9.300	10,200	11,100*	1	2,600	5,400	6,200	9,100	006'6
32 80.0 A 618,000 71,300 81,000 76,500														.000	*000
35 773 1 61,000 77,300 78,200 78,500		ଞ୍ଚ	80.0	*	68,500	81,000*	81,000*	81,000*	81,000*	+	61,800	80,800	81,000°	20 600	81,000
91 77,7 85,200 45,800 56,400 64,400 90,000 41,800		8	79.1		000,19	006,77	73 900•	78,500	76,500		24,000	28.200	006,97	76.500*	76.500*
60 70.3 70.3 2.05.500 34.500 64.400 62.400 62.000 31.500 23.500 31.500 23.500 31.500 23.500 14.500 23.500 14.500 23.500 14.500 23.500 14.500		3 6	72.0		35,200	45,200	55.400	58 800	64 400*		30,900	41,600	44.600	55.300	58.400
70 666 8 21,000 27,600 34,400 36,600 43,400 16,000 24,900 16,000 24,900 16,000 24,900 16,000 24,900 16,000 24,900 16,000		8 6	70.4		26,500	34.800	42.900	45.400	52.400*		23.000	31,500	34,000	42,700	44,900
80 6830 16,800 22,500 28,300 30,200 30,600 114,300 16,000 100 5552 13,700 16,800 23,400 12,600 26,600 14,000 14,000 100 5552 1,1300 1,500 17,800 15,800 22,800 75,000 11,000 120 4516 1,1300 1,500 1,500 15,800 25,800 75,00 10,000 140 9436 1,500 1,500 15,200 12,700 10,000 10,000 140 9436 1,500 1,500 12,700 15,800 10,000 <t< td=""><td></td><td>28</td><td>66.8</td><td></td><td>21.000</td><td>27,600</td><td>34.400</td><td>36.600</td><td>43,400</td><td></td><td>18,000</td><td>24,900</td><td>26,900</td><td>34,100</td><td>36,200</td></t<>		28	66.8		21.000	27,600	34.400	36.600	43,400		18,000	24,900	26,900	34,100	36,200
99 592 113,700 15,800 203,700 25,400 50,500 11,500 16,800 100 551 13,700 15,800 203,700 20,400 11,800 <t< td=""><td>170</td><td>8</td><td>63.0</td><td></td><td>16,800</td><td>22,500</td><td>28,300</td><td>30,200</td><td>36,000</td><td></td><td>14,300</td><td>20,300</td><td>22,100</td><td>28,000</td><td>29,800</td></t<>	170	8	63.0		16,800	22,500	28,300	30,200	36,000		14,300	20,300	22,100	28,000	29,800
1100 56.52 11,300 11,590 12,400 12,900 22,800 7,500 11,00	(51.82 m)	ន	59.2		13,700	18,900	23,700	25,400	30,500		11,500	16,800	18,300	23,500	25,000
110 510		2	55.2		1,300	15,900	20,400	21,900	26,200		9,300	14,000	15,300	20,200	21,500
120		유	51.0		9,400	13,500	17,600	18,900	22,800		7,500	11,800	13,000	17,300	006,81
140 36.3 1.00 1		120	46.5		008,7	004, L	002.51	16,500	17,800		4 900	8,500	005.0	13,000	14 100
150 201 1 1 1 1 1 1 1 1 1		3 5	26.3		0000	000	11,500	19,700	15,800		3 900	7 200	8 100	11.400	12.400
170 10.7 10.7 10.7 10.0 10.000 12.600 12.		150	30.1		4.400	7,300	10,200	11,200	14,100		3,000	6,100	006'9	10,000	10,900
170 10.7 10.7 2.800 5.400 7.2800 72.800 7		160	22.5		3,500	6,300	000'6	006'6	12,600*		2,300	5,100	5,900	8,800	009'6
34 80.0 65,300 72,800 72,800 72,800 72,800 72,800 72,800 72,800 72,800 72,800 72,800 72,800 72,800 72,800 72,800 72,800 72,800 72,800 72,800 72,800 71,400		170	10.7		2,800	5,400	7,900	8,800	£005'6		1	4,300	2,000	7,700	8,500
35 79,7 60,800 72,800 71,800 71,900 71,900 71,400		34	80.0		63.000	72.800*	72.800*	72.800*	72.800*		56,500	72,800*	72,800*	72,800*	72,800*
40 778 1 NA 49,200 65,000 77,100 77,1100 77,1100 77,1100 77,1100 77,1100 77,1100 77,1100 77,1100 77,1100 77,1100 77,1100 77,1100 77,1100 77,1100 22,800 31,900 21,400 22,800 31,900 21,400 22,800 31,900 22,800 31,900 22,800 31,900 21,400 22,800 31,900 21,400 22,800 31,900 21,400 22,800 31,900 21,400 22,800 31,900 11,200 21,400 22,800 31,900 11,200 11,200 21,400 22,800 31,700 11,200 11	_	32	79.7		60,800	72.800*	72.800*	72,800*	72.800*		54,400	71,400	72,800*	72,800*	72,800*
50 74.8 34,900 45,000 56,200 58,600 63,500° 30,700 41,400 70 68.1 22,200 34,500 34,100 36,400 43,100 17,700 24,600 70 68.1 20,700 27,400 28,000 28,900 35,700 17,700 24,000 80 64.7 13,400 18,600 23,900 36,700 17,700 24,000 100 57.4 11,000 22,200 28,000 28,000 28,000 29,000 11,000 13,000 100 57.4 11,000 17,300 17,300 14,000 22,500 7,300 11,500 110 45.4 6,200 9,000 17,300 14,100 17,500 4,600 11,500 11,500 140 40.4 6,100 11,400 12,400 15,500 4,600 4,600 11,500 150 35.2 6,100 11,400 12,400 12,300 1,500 1,500 <td></td> <td>\$</td> <td>78.1</td> <td>ΑN</td> <td>49,200</td> <td>63,000</td> <td>71,100*</td> <td>71,100*</td> <td>71,100*</td> <td>ΑN</td> <td>44,000</td> <td>58,000</td> <td>62,100</td> <td>71,100*</td> <td>71,100*</td>		\$	78.1	ΑN	49,200	63,000	71,100*	71,100*	71,100*	ΑN	44,000	58,000	62,100	71,100*	71,100*
60 71.5 26.200 34.500 42.600 45.100 51.900 22.800 24.600 24.600 24.600 24.600 24.600 25.800 26.00 26.100		ဌ	74.8		34,900	45,000	55,200	58,600	£3,500°	-	30,700	41,400	44.400	55,100	58,100
60 68.1 20,700 22,200 28,900 35,700 14,000 20,100 25,900 35,700 17,000 16,600 20,100 25,100 30,200 11,200 16,500 20,100 25,900 35,700 11,200 16,500 20,100 25,900 30,200 11,200 16,500 15,600 15,600 20,100 225,900 25,900 30,000 11,200		8	71.5		26,200	34,500	42,600	45,100	51,900		22,800	005,15	33,700	42,400 33,900	44,600 35,900
90 61.1 13.400 15.600 23.500 25.100 30,200 11.200 15.600 15.600 25.500 11.200 11.500 15.600 15.600 25.500 15.600		2 8	68.1		20,700	004,72	500	30,400	25,100		14,000	20,100	21,800	27,800	29,500
m) 110 53.4 11,000 15,600 20,100 21,600 25,900 9,000 13,700 13,700 120 49.4 7,500 11,300 16,200 19,000 11,500 9,000 11,50		8 8	9		13.400	18.600	23,500	25,100	30,200		11,200	16,500	18,000	23,200	24,700
m) 110 53.5 9,100 13,200 17,300 18,600 22,500 7,300 11,500 8,700 15,500	180,	9	57.4		11,000	15,600	20,100	21,600	25,900		000'6	13,700	15,100	19,900	21,200
120 494 7500 11300 15,000 16,200 19,500 5,800 8,700 8,700 17,500 6,200 8,700 8,200 17,500 8,200 8,200 17,500 8,200 6,900 8,200 6,900 8,200 15,800 8,200 6,900 15,800 6,900 8,200 15,800 8,200 6,900 15,800 6,900 15,800 6,900 8,700 9,600 12,300	(54.86 m)	110	53.5		9,100	13,200	17,300	18,600	22,500		2,300	11,500	12,700	17,000	18,300
130 45.1 6,200 9,600 13,000 14,100 17,500 6,500 6,900 6,000 13,000 13,000 15,500 6,000 6,000 13,000 15,000 15,000 6,000 13,000 10,900	_	22	49.4		7,500	11,300	15,000	16,200	19,900		5,800	9,700	10,800	14,700	15,800
150 35.2 4,100 7,100 9,900 10,900 13,800 2,800 5,800 160 29.3 3,300 6,000 8,700 9,600 12,300 4,800 170 21.9 2,500 5,100 7,700 8,500 10,800 4,800 180 10.4 4,300 6,700 7,500 8,100 4,000 36 80.0 58,000 63,300 62,500 62,500 62,500 43,800 57,800 40 78.8 26,000 62,500 62,500 62,500 43,800 57,800 50 7.5 34,700 44,800 54,900 56,200 59,200 72,500 31,000 60 7.2 26,000 24,900 44,800 51,400 22,500 31,000 70 69.3 16,300 22,700 24,900 17,500 24,300 80 66.1 16,300 16,300 21		3 5	9 9		0,700	000,8	13,000	12,400	15.500		3,600	002,0	7 800	11 200	12,100
160 29.3 3.300 6,000 8,700 9,600 12,300 4,800 170 21.9 2.500 5,100 7,700 8,500 10,800° 4,000 180 10.4 4,300 6,700 7,500 8,100° 4,000 36 80.0 58,000 63,300° 62,500° 62,500° 43,800 57,800 50 7.57 34,700 44,800 58,300° 59,200° 43,800 57,800 60 7.25 26,000 24,800 58,200° 59,200° 22,500 31,000 70 69,3 26,000 34,300 34,400 44,800 51,400° 22,500 31,000 80 66,1 16,300 22,700 29,700 17,500 17,500 17,500 100 65,3 10,700 16,300 24,900 10,900 16,200 100 10,700 15,300 15,900 21,400 25,500		150	35.2		4,100	7.100	006.6	10,900	13,800		2.800	5,800	6,700	9,800	10,600
170 21.9 2.500 5,100 7,700 8,500 10,800*		9	29.3		3,300	9,000	8,700	009'6	12,300			4,800	5,700	8,500	006'6
180 10.4 4,300 6,700 7,500 8,100* 3,300 36 80.0 58.00 63.300* 71.100 </td <td></td> <td>170</td> <td>21.9</td> <td></td> <td>2,500</td> <td>5,100</td> <td>7,700</td> <td>8,500</td> <td>10,800*</td> <td></td> <td>1</td> <td>4,000</td> <td>4,800</td> <td>7,500</td> <td>8,200</td>		170	21.9		2,500	5,100	7,700	8,500	10,800*		1	4,000	4,800	7,500	8,200
36 80.0 58.000 63.300° 62.500° 62.500° 62.500° 62.500° 62.500° 62.500° 71.100 71.100 71.100 71.100 71.100 71.100 71.100 71.100 72.500 71.100 71.100 71.100 71.100 72.500 71.100 71.100 72.500 71.100 71.100 71.100 71.100 72.500 71.200 71.200 71.200 71.200 71.200 71.200 71.200 71.200 71.200 71.200 72.500 72.500 71.200 72.500 72.500 72.500 72.500 72.500 72.500 72.500 72.500 72.500 72.500 72.500 72.500 72.5		180	10.4		1	4,300	6,700	7,500	8,100*	_	:	3,300	4,000	6,500	7.200
40 78.8 48,900 62.500* 62.500* 62.500* 62.500* 62.500* 62.500* 43,800 57,800 57,800 50 75.7 34,700 44,800 54,900 59,200* 30,400 41,100 70 69.3 26,000 27,100 27,700 24,900 42,900 17,500 24,900 80 66.1 16,300 22,200 27,700 29,700 35,500 13,700 19,800 90 62.7 13,200 18,300 23,200 24,900 29,900 10,900 16,200 100 59.3 10,700 15,300 15,300 23,200 21,400 25,600 10,900 16,200		36	80.0		58,000	63,300*	63,300*	63,300*	£3,300*		51,900	63,300*	€3,300*	.002'89	63,300
50 75.7 34,700 44,800 54,900 58,300 59,200* 30,400 41,100 60 72.5 26,000 34,300 42,400 44,800 51,400* 22,500 31,000 70 68.3 16,300 27,100 33,800 36,100 42,900 17,500 24,300 90 62.7 13,200 18,300 23,200 24,900 13,500 19,800 16,200 100 65.3 10,700 15,300 15,300 15,300 15,300 15,300 13,400		6	78.8		48,900	62,500*	62,500*	62,500*	62,500*		43,800	57,800	61,900	62,500*	62,500*
60 72.5 26,000 34,300 42,400 44,800 51,400 22,500 31,000 m) 80 66.1 16,300 22,700 27,700 29,700 29,700 29,500 13,700 19,800 100 62.7 13,200 18,300 23,200 24,900 29,900 10,900 16,200 100 65.3 10,700 15,300 15,300 16,300 21,400 25,600 8,700 13,400		20	75.7		34,700	44,800	54,900	58.300	.200*		30,400	41,100	44,200	54,800	57,900
m/s g0 65.7 62.700 23.200 24.900 24.900 17.000 17.000 19.800 90 62.7 13.200 18.300 23.200 24.900 29.900 10.900 16.200 100 59.3 10.700 15.300 19.900 21.400 25.600 8.700 13.400	-	8 6	72.5		26,000	34,300	42,400	44,800	51,400		22,500	31,000	33,500	92,200	35,600
90 62.7 13.200 18,300 23,200 28,900 29,900 16,200 16,200 15,000 13,400 25,600 8,700 13,400	190.	2 8	50.0		20,400	22,100	33,800	36,100	35 500		13,700	19,800	21.500	22,500	29,900
59.3 10,700 15,300 19,900 21,400 25,600 8,700 13,400	(11.19.70)	8 8	- 2		13,200	18.300	23.200	24.900	29,300		10,900	16,200	17,700	22.900	24,400
		9	59.3		10,700	15,300	19,900	21,400	25,600		8,700	13,400	14,800	19,600	21,000
55.7 • 8,800 12,900 17,000 18,300 22,400 • 7,000 11,200 1		110	55.7	>	8,800	12,900	17,000	18,300	22.400	•	7,000	11,200	12.400	16.800	18.000



Lift Crane Capacities - On Outriggers

Part					•										
					Cal	oacities (lbs.)	- On Outrigge	ırs			ပ္မ	pacities (lbs.) - On Outrigg	ers	
This continue	Boom	Load	Boom	,			Rear			0		350 Degre	"AD" "A"	0	"A" - "CdA"
10 10 10 10 10 10 10 10	Length	Radius	Angle	0+0	"A" + 0	"AB" + 0	"AB" + "A"	"ABC" + 0	"ABC" + "A"	0+0	0 + 0 +	AB + 0	AB + A	ABC + 0	ABC + A
120 44.00 44.00 4.000 1.1000	(#:)	(t :)	(degree)	ctwt.	ctwt.	ctwt.	ctwt.	ctwt.	ctwt.	ctwt.	ctwt.	ctwt.	ctwt.	ctwt.	CTW1.
1.50 4.40 4.50 4.500 1.2700		120	52.0		7,200	11,000	14,700	15,900	19,600		2,600	9,400	10,500	14,400	15,500
14.0 64.5		130	48.0	<	2,900	9,300	12,700	13,800	17,200	◀	4,400	7,900	8,900	12,500	13,500
150 253 25000 26000 15000	•	5	43.8		4,800	8,000	11,100	12,100	15,200		3,400	6,600	7,500	006,01	008,11
1.00 2.0.2 2.0.00 2.0.	190'	150	39.3		3,800	6,800	9,700	10,600	13,500		2,500	2,500	0,400	0000	00,00
180 20.13	(57.91 m)	091	84.55 E. 1.55		3,000	2,700	2,400	000,00	12,000		1	2 700	2,400	0000	7 900
10	-	9 6	2,00		2,200	000,4	400	7 200	*000.6			3000	3,700	6.300	7,000
Second S		906	10.1			3,300	5,600	6,300	6,700*			2,300	3,000	5,400	6,100
90 75.2.4 A. 40.00 58.000 6.000 5.000		90	9			*000	*000	*000	£6,000*			56 000*	*6000*	56,000*	56 000*
57 76 76 40 60 65 67 60 65 67		9 9	0.00		*	*000	20000	*000,00	2000-		*	56,000*	56,000*	56,000*	56,000*
90 77.2.4 9.4,000 42,100 44,500 47,500 9,600 9,600 13,900	•	5 6	78.3			20,000	20,000	50,000	50,000			40 900	43 900	52,500*	52,500*
7. 7.0.4 7.0.4 7.0.4 7.0.0		2 6	73.4			34 000	42 100	44 500	47.600*			30,800	33,200	41,900	44,300
86 67.3 13.900 27.500 28.400 28.520 16.000 27.500		3 2	70.4			26.800	33.600	35.800	41.900*			24,000	26,100	33,300	35,300
100 57.5 1.		8	67.3			21,900	27,500	29,400	35,200			19,500	21,300	27,200	28,900
100 510 510 510 510 510 510 52100 52100 51300 5		8	64.2			18,100	22,900	24,600	29,600			16,000	17,500	22,600	24,100
10 57.6 1.0		100	61.0			15,100	19.600	21,100	25,300			13,200	14,500	19,300	20,700
130 54.5 10.700 14.400 15.600 19.300 19.300 19.300 19.300 14.200		110	57.6			12,700	16,700	18,100	22,100			10,900	12,200	16,500	17,700
150 56.6 1.0	200	120	54.2			10.700	14,400	15,600	19,300			9,100	10,200	14,200	15,300
140 467 140	(m 96.09)	130	50.6			9,100	12,400	13,600	16,900			7,600	8,600	12,200	13,200
150 427 150	,	140	46.7			7.700	10,800	11,800	14,900		0 0 0 0 0 0 0 0 0 0 0 0 0 0 0 0 0 0 0 0	6,300	2,300	10,600	11,500
150 33.4		150	42.7		0 0 0 0 0 0 0 0 0 0 0 0 0 0 0 0 0 0 0	6.500	9,400	10.300	13.200			5,200	6,100	9,200	10,000
17.0 33.4 1.0 1.		160	200			5 400	8 200	000 6	11 800	***************************************		4.300	5,100	8,000	8,800
180 277 NA 3700 6400 94000		3 5	23.6			4 500	7 100	2 900	10.300*	***************************************		3.400	4,200	6,900	7,700
190 20.7 NA 2,000 5,300 6,000 7,800' 1,800' 1,800' 2,100		180	27.7			3 700	9 100	000 9	*000 6			2.700	3.400	6.000	6.700
200 8.9 9.9 7.400 4,500 5,500 5,500 - 2,100 4,400 <td></td> <td>90</td> <td>20.7</td> <td>N/A</td> <td></td> <td>3.000</td> <td>5.300</td> <td>6.000</td> <td>7.800*</td> <td>A/N</td> <td></td> <td>2,100</td> <td>2,700</td> <td>5,100</td> <td>5,800</td>		90	20.7	N/A		3.000	5.300	6.000	7.800*	A/N		2,100	2,700	5,100	5,800
39 BO.0 A 95.500° 49.		200	9.9			2,400	4,500	5,200	5,500*			ļ	2,100	4,400	5,000
49 70 43,500 43,500 44,500 43,500 44,500 45,500		8	3			.001	*002.07	*001.07	*00.07			10 500	40 500*	40 500*	49 500*
40 733 0 44,000 44,000 73,000 46,700		n (2 6			49,000	49,500	49,000	200,00			13,000	40,000	40,000	*000,00
60 74.7.1 80.00 43.500 43.600		3 5	8,6		Ϋ́	49,500	48,500	48,000	49,500		ΨŅ.	40,500	7000	46,700*	45,000
70 714 25,500 33,500 37,500 37,500 30,000 25,800 33,000 25,800 33,000 25,800 10,200		3 8	74.5			22 700	40,700	40,700	40,00			30,500	32 900	41,700	41 800*
80 68.5 21,700 27,200 23,000 29,300 15,300 21,000 26,900 90 65.5 17,800 22,600 23,300 25,300 12,300 11,200 22,300 10 62.5 14,800 18,300 25,000 25,300 11,200 11,200 11,200 10 56.1 12,400 16,400 17,300 11,300 <t< td=""><td></td><td>3 8</td><td>71.7</td><td></td><td></td><td>25,700</td><td>33 300</td><td>35 500</td><td>37.600*</td><td></td><td></td><td>23,800</td><td>25.800</td><td>33,000</td><td>35 100</td></t<>		3 8	71.7			25,700	33 300	35 500	37.600*			23,800	25.800	33,000	35 100
90 66.55 17,800 22,600 24,300 29,300 17,200 17,200 12,200 11,200 22,300 11,200 22,300 11,200 22,300 11,200 12,200 11,200 12,200 11,200 12,200 11,200 12,200 11,200		2 6	. 88 . 7.			21 700	22,200	29,200	33.800*			19.300	21,000	26,900	28.700
100 62.5 14,800 19,300 25,000 16,290 14,200 15,000 110 58.4 10,400 15,300 15,300 10,700 11,300 15,200 130 58.4 10,400 12,100 13,300 16,600 17,300 11,300 11,300 130 52.8 10,400 10,500 11,300 10,500 10,500 10,500 11,300 10,500 11,300		3 8	25.50			17,800	22,500	24 300	29 300			15.700	17 200	22.300	23,900
110 594 12,400 16,400 17,800 21,800 80 19,000 16,200 120 55.1 10,400 15,300 15,		100	62.5			14.800	19,300	20.800	25,000			12.900	14.200	19.100	20,400
120 56.1 10,400 14,100 15,300 19,000 8,800 13,300 18,800 13,300 13,300 18,800 13,300 13,300 16,600 7,300 8,300 13,300 10,300 13,300 10,300 13,300 10,300 13,300 10,300 13,300 10,300		110	59.4			12.400	16.400	17.800	21.800			10,700	11,900	16,200	17,400
130 52.8 8,800 12,100 13,300 16,600 7,300 8,300 11,900 10,300 10,300 10,300 10,300 10,300 10,300 10,300 10,300 10,300 10,300 10,300 10,300 10,300 10,300 10,300 10,300 4,000 4,000 4,000 4,000 4,000 10,300	210	120	56.1			10,400	14,100	15,300	19,000			8,800	006'6	13,900	15,000
140 49.3 49.3 7,400 10,500 14,700 6,000 7,000 10,300 150 45.6 45.6 6,200 9,100 10,000 12,900 6,000 5,000 8,900 8,900 150 37.3 45.6 6,800 7,600 9,800 6,600 3,900 6,600 8,500 1,300 2,400 4,800 7,700 1,000	(64.01 m)	130	52.8			8,800	12,100	13,300	16,600			2,300	8,300	11,900	12,900
150 45.6 45.6 6,200 9,100 10,000 12,900 4,900 5,800 8,900 7,000 8,900 7,000 8,900 7,000 8,900 7,000 8,900 7,000 8,900 7,000 8,900 7,000 8,900 7,000 8,900 7,000 8,900 8		140	49.3			7,400	10,500	11,500	14,700			6,000	2,000	10,300	11,200
160 41.6 41.6 5.200 7.900 8.800 11.300° 4.000 4,000 4,000 5.000 6.600 7.000 7		150	45.6			6,200	9,100	10,000	12,900			4,900	5,800	8,900	008'6
170 37.3 4,000 9,800 6,600 8,500 7,400 5,700 7,400 7,200 7,200 7,200 7,200 7,200 7,200 7,		9 (41.6			5,200	006,7	3,800	11,300			000,	006,4	00/'/	0,000
180 32.5 3,500 5,800 6,600 8,500 7,400 2,400 4,800 4,800 200 202 2,700 4,200 5,700 4,300		170	37.3			4,200	6,800	7,600	-008'6			3,200	006,5	0,600	004,7
190 27.0 2.700 5,000 6,300 7,400 6,300 - 4,100 - 4,100 - 4,100 210 9,6 4,200 4,300 4,300 - 3,600 4,300 - 3,400 - 3,400 41 80 43,500 43,500 43,500 43,500 43,500 43,500 50 77.7 33,500 37,200 37,200 37,200 32,200 32,200 70 72.3 26,200 33,500 33,500 33,500 32,800 32,800 80 69.5 21,400 26,900 26,900 26,900 26,900 26,900 26,900 26,900 26,900 26,900 26,900 26,900 26,900 26,900 13,600 15,400 16,900 26,900		180	32.5			3,500	5,800	6,600	8,500			2,400	200	2,700	0,400
210 9.6 43.500* 43.500		081	0.72			00,7	0,000	0,700	4000			! !	2,40	4,000	2,300
41 80 0 43,500* 43,500* 43,500* 43,500* 43,500* 43,500* 43,500* 43,500* 43,500* 43,500* 43,500* 43,500* 43,500* 41,400		3 6	7.00			3	009'5	0,000	4 300*			:		3 400	4 000
41 80 0 43,500* 43,500* 43,500* 43,500* 43,500* 43,500* 43,500* 43,500* 43,500* 43,500* 43,500* 43,500* 43,500* 43,500* 43,500* 43,500* 41,400		2	9:5	$\frac{1}{1}$			200,00	2011	200'r						
50 77.7 41,400° 37,200° 37,200		41	80.0			43,500*	43,500*	43,500*	43,500*		0 0 0 0 0 0 0 0 0 0 0 0 0 0 0 0 0 0 0	43,500*	43,500*	43,500*	43,500*
60 75.0 75.0 33,500 37,200' <td></td> <td>22</td> <td>77.7</td> <td></td> <td></td> <td>41,400*</td> <td>41,400*</td> <td>41,400*</td> <td>41,400*</td> <td></td> <td></td> <td>40,400</td> <td>41,400*</td> <td>41,400*</td> <td>41,400*</td>		22	77.7			41,400*	41,400*	41,400*	41,400*			40,400	41,400*	41,400*	41,400*
70 72.3 72.3 26,200 33,500* 33,500* 33,500* 33,500* 32,800		8	75.0			33,500	37,200*	37,200*	37,200*			30,200	32,700	37,200*	37,200*
80 69.5 21,400 28,800 30,100 19,000 28,800 30,100 28,900 28,900 28,900 19,000 19,000 28,900 19,000 19,000 19,900 19,900 19,900 19,900 19,800 19,000 19,800 19,800 19,800 19,800 18,800	220,	20	72.3			26,200	33,000	33,500	33,500*			23,500	25,500	32,800	33,500*
63.8	(67.06 m)	8 8	69.5			21,400	26,900	28,800	30,100			000,81	70,700	20,000	004,820
14,500 13,000 23,300 13,000 13,		8 6	66.7	>	•	17,500	22,300	24,000	26,900	*	→	009'61	0000	40,300	23,000
		100	63.8	•	•	14,500	19,000	20,500	23,900	•	•	12,600	13,900	008,81	20,100

Lift Crane Capacities - On Outriggers

Long Both Long						1 111 111					6	(- 41/ 141	0.0		
Regide Col.	Boom	Load	Boom		3	spacifies (los.)	r- On Currigge Rear	2			3	pacilles (10s.) 360 Degre	- On Ourngg e Rotation	<u>e</u>	
11,	Length	Radius	Angle	0+0	"A" + 0		"AB" + "A"	"ABC" + 0	"ABC" + "A"	0+0	0+ "Y"	"AB" + 0	"AB" + "A"	"ABC" + 0	"ABC" + "A"
10 60.0 1.0	(ft.)	(#:)	(degree)	ctwt.	ctwt.	ctwt.	ctwt.	ctwt.	ctwt.	ctwt.	ctwt.	ctwt.	ctwt.	ctwt.	ctwt.
120 57.5		110	6.09			12,100	16,100	17,500	19,800*			10,400	11,600	15,900	17,100
14.0 51.5 51.0 1		22	6.73	<	<	10,100	13,800	15,000	17,200*	•	-	8,500	009'6	13,600	14,700
140 515 510		130	54.7			8,500	11,800	13,000	15,100*			2,000	8,000	11,600	12,700
150 445 1 1 1 1 1 1 1 1 1		5	51.5			7,100	10,200	11,200	13,100*			5,700	6,700	10,000	10,900
100 445 100		į	48.1			2,900	8,800	9,700	11,400*			4,600	2,500	8,600	9,500
170 40.6 170 50.6 170	220	į	44.5			4,900	2,600	8,500	£008'6			3,700	4,500	7,400	8,200
180 284 2400 54	(67.06 m)		40.6			3,900	9,500	7,300	8,400*			2,900	3,600	9'300	7,100
190 218 240 4700 5400 5100 250		180	36.4			3,200	5,500	6,300	7,200*			2,100	2,800	5,400	6,100
200 584 3,900 4,700 4,510 3,100 200 150 4,700 4,700 4,700 3,100 200 150 2,700 3,300 2,500 20 172 1,300 1,300 1,300 2,500 20 1,200 2,200 2,300 2,300 2,300 2,500 <td></td> <td>190</td> <td>31.8</td> <td></td> <td></td> <td>2,400</td> <td>4,700</td> <td>5,400</td> <td>6,100*</td> <td></td> <td></td> <td>•</td> <td>2,100</td> <td>4,500</td> <td>5,200</td>		190	31.8			2,400	4,700	5,400	6,100*			•	2,100	4,500	5,200
Second S		200	26.4			1	3,900	4,700	5,100*			1	•	3,800	4,400
200 944		210	19.8		1 1 1 1 1 1 1 1 1 1 1 1 1 1 1 1 1 1 1 1	1	3,300	3,900	4,200*					3,100	3,700
1.0 1.0		220	4.6			1	2,700	3,300*	3,300*					2,500	3,100
50 73.2 38.100° 38.100		43	80.0			•	38.700*	38.700*	38.700*			•	38.700*	38.700*	38.700*
7.5 7.5		20	78.2				36.700*	36,700*	36,700*				36.700*	36.700*	36,700*
70 73.1 28.700 28.900 28.		9	75.6				33,100*	33,100*	33,100*				32,400	33,100*	33,100*
100 65.0 1.		29	73.1				29,700*	29,700*	29,700*				25,200	29,700*	29,700*
100 65.0		8	70.4				26,600	26,800*	26,500*				20,500	26,300	26,800*
100 655 100 15,000 15,000 10,000 1		8	67.8				22,300	23,700	23,900*				16,600	22,100	23,300
170 6823 17,200		흕	65.0				18,700	20,200	20,500*				13,700	18,500	19,800
130 5654 NA		110	62.3				15,900	17,200	17,800*				11,300	15,600	16,800
130 134 135 145	0	22	59.4				13,500	14,700	15,400				9,400	13,300	14.400
150 251	230.	2	20.5	N/A	N/A		009,11	12,700	13,300	N/A	N/A		3,79	005.00	004.21
150 453 150	(/u. 10 m)	5 5	4.00	<u> </u>	<u> </u>		000	0,300	000°				0,400	007,8	0000
170 234		2 5	20.3				4,500	9,400	9,000				0,200	2,500	2,500
180 38.7 6,000 6,000 4,900 4,900 5,100 5,100 200 31.0 4,400 4,900 4,900 4,900 5,100 210 25.8 31.0 3,100 3,100 3,100 - 4,200 220 19.3 4.00 2,400 2,400 - 2,400 - 2,400 - 2,400 230 9.2 - 2,400 2,400 2,400 - 2,400 - 2,400 - 2,400 - 2,400 230 9.2 - 2,400 2,400 2,400 - 2,400		128	43.4				9,300	2.000	7,100*				3.300	6.000	6.800
190 35.6 4,400 4,900 4,900 4,200 210 210 25.6 4,000' 3,100' 3,100' 2,200 220 19.3 2,400 2,400' 2,400' 2,200' 2,200 220 19.3 2,400' 3,100' 3,100' 2,200' 2,200 250 19.2 2,400' 2,400' 3,100' 2,200' 2,200' 250 19.2 2.400' 3,100' 33,100'		18 8	39.7				5,200	.000'9	6,000*				2,500	5,100	5,800
200 2310 NAA 3,500 4,000° 3,100° 3,500 201 220 19,3 100 2,400 2,2400		190	35.6				4,400	4,900*	4,900*				1	4,200	4,900
20 15.58 NA 3,100° 3,100° 2,100° 2,200 2,200 20 19.3 2.400 2,400° 2,400° 2,400° 2,400° 2,200 2,200 20 9.2 33,100° <td></td> <td>8</td> <td>31.0</td> <td></td> <td></td> <td>-</td> <td>3,600</td> <td>4,000*</td> <td>4,000*</td> <td></td> <td></td> <td>-</td> <td>:</td> <td>3,500</td> <td>*000,</td>		8	31.0			-	3,600	4,000*	4,000*			-	:	3,500	*000,
220 19.3 2.400 2.400 2.400 2.400 2.200 3.		210	25.8			V	3,000	3,100*	3,100*			∀	•	2,800	3,100*
45 80.0 34,600' 34,600' 34,600' 34,600' 34,600' 34,600' 34,600' 34,600' 34,600' 34,600' 34,600' 34,600' 34,600' 34,600' 34,600' 34,600' 33,100		220	19.3				2,400	2,400*	2,400*				1	2,200	2,400
45 80.0 78.7 34.600° 34.600° 34.600° 34.600° 34.600° 34.600° 34.600° 34.600° 34.600° 34.600° 33.100° 33.100° 33.100° 33.100° 33.100° 33.100° 33.100° 33.100° 33.100° 33.100° 25.700° </td <td></td> <td>720</td> <td>3.5</td> <td></td> <td></td> <td></td> <td>:</td> <td>1</td> <td></td> <td></td> <td></td> <td></td> <td>: </td> <td>:</td> <td>:</td>		720	3.5				:	1					:	:	:
50 78.7 33.100° 33.100° 23.10		45	80.0				34,600*	34,600*	34,600*				34,600*	34,600	34,600*
60 76.2 76.2 29,700° 29,700° 29,700° 29,700° 29,700° 29,700° 29,700° 29,700° 29,700° 29,700° 29,700° 29,700° 29,700° 29,700° 29,700° 29,700° 20,200° 23,700° 20,200° 23,700° 20,200° 23,700° 20,200° 23,700° 20,800°<		22	78.7				33,100*	33,100*	33,100*				33,100*	33,100*	33,100*
70 7.3.8 20,000		8	76.2				29,700*	29,700*	29,700				29,700	29,700	29,700*
90 68.7 20,000 20,000 20,000 20,000 20,000 20,000 20,000 20,000 20,000 20,000 20,000 20,000 20,000 20,000 11,000 15,300		2 8	73.0				2007	29,500	23 700*				20,000	23 700*	29,000
100 66.1 18,400 18,500 18,500 18,500 18,500 18,200 11,000 15,300		8 8	68.7				20,700	20,700	20,700				16.400	20,700	20,700
110 63.5 11,000 15,300		8 8	66.1				18.400	18 500*	18.500*				13.400	18.200	18.500*
120 60.8 13.200 13.600* 13.600* 13.000 <td></td> <td>110</td> <td>63.5</td> <td></td> <td></td> <td></td> <td>15,600</td> <td>15,900*</td> <td>15,900*</td> <td></td> <td></td> <td></td> <td>11,000</td> <td>15,300</td> <td>15,900*</td>		110	63.5				15,600	15,900*	15,900*				11,000	15,300	15,900*
130 58 0 11,300 11,700* 11,700* 11,100 11,100 11,100 140 55.2 8,200 10,000* 6,100 9,400 8,200 8,400 8,200 <t< td=""><td>240</td><td>128</td><td>8.09</td><td></td><td></td><td></td><td>13.200</td><td>13,600*</td><td>13,600*</td><td></td><td></td><td></td><td>9.100</td><td>13,000</td><td>13,600*</td></t<>	240	128	8.09				13.200	13,600*	13,600*				9.100	13,000	13,600*
55.2 8,600 10,000° 10,000° 6,100 9,400 52.2 8,200 8,400° 8,400° 4,900° 6,800 6,800 6,800 6,800 6,800 6,800 6,800 8,700 6,800 8,700 6,800 8,700 8,700 7,700 8,700 8,800	(73.15 m)	33	58.0				11,300	11,700*	11,700*				7,400	11,100	11,700*
522 8 200 8 400* 8 400* 8 000 49:1 7,000 7,100* 7,100* 3,900 6,800 45.9 6,800 8,000 8,700 45.9 6,800 8,700 8,700 45.9 4,800 4,800 4,800 38.8 8,800 2,500 2,500 34.8 2,500 2,500 2,500 30.4 2,100 2,100 2,100		140	55.2				009'6	10,000	10,000				6,100	9,400	10,000
49.1 7,000 7,100° 7,100° 7,100° 6,800 6,800 45.9 5,800° 5,800° 6,800° 5,700 8,700 38 8 4,800° 3,800° 3,800° 4,800° 34 8 2,900° 2,900° 2,900° 30 4 2,100° 2,100° 2,100°		150	52.2	-			8,200	8,400	8,400*				4,900	8,000	8,400
45.9 3,800 5,800 4,800 4,800 4,800 38 8 3,800 3,800 2,900 2,900 34 8 \$ 2,900 2,900 2,900 30 4 \$ 100 2,100 2,100		160	49.1				2,000	7,100*	7,100				3,900	6,800	7,100
388		2 5	50.0				5,800	5,800	.008'5				3,000	5.700	5.800
34.8		8 5	0.00				4,800 *000	4,800	2,800				2,200	4,800	4.800
30.4		2 5	2 8 c	•			*000.0	*O00 c	*000 c	>)		1	2000	000°C
W. 7		3 5	30.4	A	X	*	2 100*	2 100*	2 1001	X	Y	*	1	2 100	2 100*

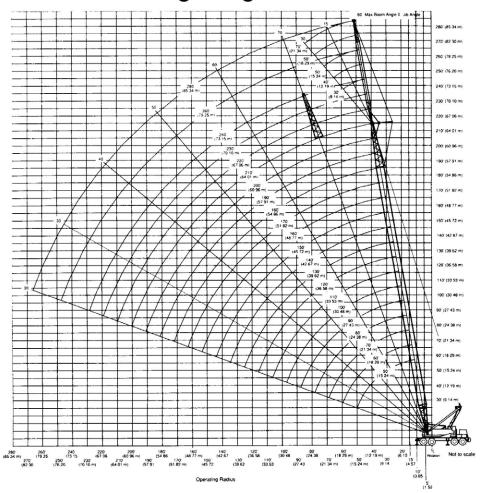
				Сар		- On Tires - 1	mph	
Boom	Load	Boom	0.0	"A" + 0	Ove	r Rear "AB" + "A"	"ABC" + 0	"ABC" + "A
Length (ft.)	Radius (ft.)	Angle (degree)	0 + 0 ctwt.	ctwt.	ctwt.	ctwt.	ctwt.	ctwt.
	12	79.6	68,900	104,100	107,700*	111,000*	104,000*	
	13	78.4	61,100	92,400	104,000*	107,200*	100,400*	A
	14	77.2	54,800	83,100	100,600*	103,700*	97,100*	
	15	76.1	49,500	75,400	97,400*	100,400*	94,000*	
	16	74.9	45,100	68,900	91,000	97,200*	91,000*	
	17	73.7	41,500	63,500	83,900	94,300*	88,300*	
50'	18	72.5	38,300	58,700	77,700	91,500*	85,700*	
(15.24 m)	19 20	71.3	35,500	54,600	72,400 67,700	88,900* 85,600	83,200* 80,900*	ļ
	25	70.1 63.8	33,100 24,300	51,000 38,000	50,800	64,600	67,200	
	30	57.3	18.900	29.900	40,300	51,400	53,600	
	35	50.1	15,100	24,400	33,200	42,500	44,300	·····
	40	42.2	12,400	20,500	27,900	36,000	37,600	· · · · · · · · · · · · · · · · · · ·
	50	19.8	8,600	15,000	20,900	27,200	28,400	
	13	80.0	58,800	89,000	102,200*	105,400*	98,700*	
	14	79.4	55,000	83,300	100,100*	103,200*	96,600*	· · · · · · · · · · · · · · · · · · ·
Ì	15	78.4	49,700	75,500	96,900*	99,900*	93,500*	I 1
	16	77.4	45,300	69,000	91,100	96,800*	90,600*	I
	17	76.5	41,700	63,600	84,000	93,800*	87,900*	ļ
	18	75.5	38,400	58,800	77,800	91,000*	85,300*	ļ
00	19	74.5	35,600	54,700	72,500	88,500*	82,800*	·····
60'	20	73.5	33,200	51,100	67,700	85,700	80,500*	·····
(18.29 m)	25	68.4	24,300	38,100 30,000	50,800	64,600	67,300 53,600	
	30 35	63.2 57.7	18,900 15,200	24,500	40,400 33,200	51,500 42,600	44,400	·····
	40	51.9	12,400	20,500	28,000	36,100	37,600	·····
	50	38.4	8,700	15,100	21,000	27,300	28,500	† -
	60	18.1	6,300	11,500	16,300	21,600	22,500	T
-	15	80.0	50,000	75,600	96,300*	99,300*	92,900*	Ī
	16	79.3	46,000	69,800	91,800	96,500*	90,300*	N/A
	17	78.4	42,300	64,300	84,700	93,600*	87,700*	1
	18	77.6	39,100	59,500	78,400	90,800*	85,100*	
	19	76.7	36,200	55,300	73,000	88,300*	82,600*	I
70'	20	75.9	33,700	51,600	68,300	85,800*	80,300*	
(21.34 m)	25	71.6	24,700	38,500	51,200	65,000	67,600	
	30	67.3	19,300	30,300	40,700	51,800	53,900	
	35	62.8	15,400	24,700	33,500	42,800	44,600	
	40	58.0	12,700	20,800	28,200	36,300	37,800	
	50	47.8	8,900	15,200 11,700	21,200	27,400	28,600 22,700	
	60 70	35.4 16.7	6,400 4,600	9,100	16,500 13,200	21,700 17,600	18,500	
	17	80.0	42,800	65,000	85,700	93,500*	87,500*	
	17	79.9	42,300	64,200	84,600	93,000*	87,100*	
	18	79.2	39,000	59,400	78,400	90,300*	84,500*	+
	19	78.4	36,200	55,200	72,900	87,800*	82,100*	
	20	77.7	33,700	51,500	68,200	85,300*	79,700*	†
80'	25	74.0	24,600	38,400	51,100	64,900	67,500	1 1
(24.38 m)	30	70.2	19,200	30,200	40,600	51,600	53,800	T
,	35	66.4	15,300	24,600	33,300	42,700	44,500	I
	40	62.4	12,600	20,700	28,100	36,200	37,700	.
	50	54.0	8,800	15,100	21,000	27,300	28,500	
	60	44.5	6,400	11,600	16,400	21,600	22,500	.
	70 80	33.1 15.6	4,600 3,300	9,000 7,100	13,200 10,700	17,600 14,600	18,400 15,300	
				-	 		-	
	19 19	80.0	37,200 36,100	56,800	75,000 72,800	88,300* 87,200*	82,500* 81,500*	·
	20	79.7 79.1	35,100	55,100 51,400	68,000	84,800*	79,200*	†
	25	75.8	24,500	38,300	51,000	64,700	67.400	
	30	72.5	19,000	30,000	40,400	51,500	53,600	†
90,	35	69.1	15,200	24,400	33,200	42,600	44,300	1
(27.43 m)	40	65.7	12,400	20,500	27,900	36,000	37,500	
	50	58.5	8,600	15,000	20,900	27,100	28,300	I
	60	50.7	6,200	11,400	16,300	21,500	22,500	.
	70	41.8	4,500	8,900	13,000	17,500	18,300	JJ
	80 90	31.1 14.7	3,200 2,200	7,000 5,600	10,600 8,700	14,500 12,100	15,200 12,800	.
				-	·	· · · · · ·		
	20	80.0 77.3	32,700 24,300	50,200 38,100	66,600 50,800	83,400* 64,600	77,900* 67,200	80,500* 71,000*
100'	25 30	74.3	18,900	29,900	40,300	51,300	53,400	63,000*
(30.48 m)	35	71.3	15,000	24,300	33,000	42,400	44,200	53,400
	1 00	68.3	12,200	20,300	27,700	35,800	37,400	45,300

Boom	امما	Beam		Сар	, ,	- On Tires - 1	mph	
Boom Length	Load Radius	Boom Angle	0 + 0	"A" + 0	"AB" + 0	Rear "AB" + "A"	"ABC" + 0	"ABC" + "A
(ft.)	(ft.)	(degree)	ctwt.	ctwt.	ctwt.	ctwt.	ctwt.	ctwt.
	50	61.9	8,500	14,800	20,700	26,900	28,100	34,500
	60	55.2	6,000	11,200	16,100	21,300	22,300	27,400
100'	70	47.9	4,300	8,700	12,900	17,300	18,100	22,500
	70 80	39.6	3,000	6,900	10,500	14,300	15,000	18,900
(30.48 m)	90	29.5	2,000	5,400	8,600	12,000	12,700	16,100
	100	14.0	2,000	4,300	7,100	10,100	10,700	13,800
			-	11.000		75.400		70.000+
	22 25	80.0 78.4	······································	44,900 37,900	59,600 50,600	75,400 64,400	73,700* 67,000	76,200* 70,400*
	30	75.8		29,700	40.100	51,100	53,200	62,500*
	35	73.1		24,000	32,800	42,200	44,000	53,200
	40	70.3		20,100	27,500	35,600	37,100	45,100
110'	50	64.7		14,600	20,500	26,700	27,900	34,300
(33.53 m)	60	58.8		11,000	15,900	21,100	22,100	27,200
00.00 111)	70	52.4		8,500	12,700	17,100	17,900	22,400
	80	45.5		6,700	10,300	14,100	14,800	18,700
	90	37.7	······································	5,200	8,400	11,800	12,500	15,900
	100	28.1		4,100	6,900	10,000	10.600	13,600
	110	13.3		3,100	5,700	8,500	9,000	11,800
	24	80.0		40,300	53,800	68,200	69,700*	72,100*
	24 25	79.4		37,700	50,400	64,200	66,800	69,900*
	30	77.0	······	29,500	39,900	50,800	53,000	61,900*
		74.5		23,800	32,600	41,900	43,700	52,900
	35 40				27,300	35,400	36,900	45,000
	40 50	72.0 66.9		19,900 14,400	20,300	26,500	27,700	34,000
120'	60	61.6		10,800	15,700	20,900	21,900	26,900
	70	56.0		8,300	12,400	16,900	17,700	22,100
(36.58 m)		50.0			10,000	13,900	14,600	18,500
	80			6,500	8,200		12,300	15,700
	90 100	43.5		5,000	6,700	11,600 9,800	10,400	13,400
		36.0		3,900				11,600
	110 120	26.9 12.7		3,000 2,200	5,500 4,500	8,300 7,000	8,800 7,500	10,100
		80.0		36,500	48,800	62,200	64,800	68,400*
-	26 30	78.0		29,200	39,600	50,600	52,700	61,400*
-	35	75.7		23,600	32,300	41,700	43,500	52,700
	40	73.4		19,700	27,000	35,100	36,700	44,800
	50	68.8	N/A	14,200	20,100	26,200	27,400	33,800
	60	64.0		10,600	15,400	20,700	21,700	26,700
130'	70	59.0		8,100	12,200	16,600	17,500	21,900
(39.62 m)	80	53.7		6,200	9,800	13,700	14,400	18,200
00.02 111)	90	48.0		4,800	8,000	11,400	12,000	15,400
1	100	41.7		3,700	6,500	9,600	10,100	13,200
	110	34.6	······································	2,700	5.300	8,100	8,600	11,400
	120	25.8		2,000	4,300	6,800	7,300	9,900
	130	12.2			3,500	5,800	6,200	8,600
	27	80.0		A	44,700	57,000	59,300	65,100*
	30	78.9		·· · · · · · · · · · · · · · · · · ·	39,400	50,400	52,500	60,900*
	35	76.8	······································		32,100	41,500	43,300	52,400
	40	74.7	······································		26,800	34,900	36,400	44,500
	50	70.4		··	19,800	26,000	27,200	33,500
	60	66.0		· · · · · ·	15,200	20,400	21,400	26,400
	70	61.4			12,000	16,400	17,200	21,700
140'	80	56.6	······I	† ******* †	9,600	13,400	14,200	18,000
(42.67 m)	90	51.6	·····I	T	7,700	11,100	11,800	15,200
	100	46.1		1	6,300	9,300	9,900	13,000
	110	40.1	······ l	·· 1	5,100	7,800	8,400	11,100
	120	33.3	I	.	4,100	6,600	7,100	9,600
	130	24.8		N/A	3,300	5,600	6,000	8,400
	140	11.8			2,500	4,700	5,100	7,300
	29	80.0			41,000	52,400	54,600	61,800*
	30	79.6		.	39,200	50,100	52,200	60,300*
	35	77.7			31,900	41,200	43,000	52,200
	40	75.7			26,600	34,600	36,200	44,300
	50	71.7			19,600	25,700	26,900	33,300
150'	60	67.6			15,000	20,200	21,200	26,200
(45.72 m)	70	63.4			11,700	16,100	17,000	21,400
	80	59.1			9,300	13,200	13,900	17,800
	90	54.5]		7,500	10,900	11,500	14,900
	100	49.7	I		6,000	9,100	9,700	12,700
	110	44.5	Ψ		4,800	7,600	8,100	10,900
	120	38.7	▼	1 I	3,800	6,400	6,900	9,400

_				Cap	, ,	- On Tires - 1	mph	
Boom	Load	Boom	0 . 0	"A" + 0	Over "AB" + 0	"AB" + "A"	"ABC" + 0	"ABC" + "A
Length (ft.)	Radius (ft.)	Angle (degree)	0 + 0 ctwt.	ctwt.	ctwt.	ctwt.	ctwt.	ctwt.
.,	`		CIVVI.	Civvi.				
150'	130	32.1			3,000	5,300	5,800	8,100
(45.72 m)	140 150	24.0 11.4	A	A	2,300	4,500 3,700	4,900 4,100	7,000 6,100
	130	11.4		ļ ļ		3,700	4,100	0,100
	31	80.0			37,700	48,300	50,400	58,700*
	35	78.4	.		31,600	41,000	42,800	51,900
	40	76.6			26,300	34,400	35,900	44,000
	50 60	72.9 69.1		ļ	19,300 14,700	25,500 19,900	26,700 20,900	33,000 25,900
	70	65.2			11,500	15,900	16,700	21,200
	80	61.2			9,100	12,900	13,700	17,500
160'	90	57.0	·····		7,200	10,600	11,300	14,700
(48.77 m)	100	52.7			5,800	8,800	9,400	12,400
	110	48.0			4,600 3,600	7,300	7,900	10,600
	120 130	43.0 37.4		ļ	2,800	6,100 5,100	6,600 5,500	9,100 7,900
	140	31.1			2,100	4,200	4,600	6,800
	150	23.2	······			3,400	3,800	5,800
	160	11.0				2,800	3,100	5,000
	00	00.0				44.700	40.700	EE 000+
	32 35	80.0 79.1		·		44,700 40,700	46,700 42,500	55,900* 51,700
	40	77.4	·······•	 	† 	34,100	35,700	43,800
l	50	73.9	·····I	·	İ	25,200	26,400	32,700
	60	70.4	_			19,700	20,700	25,600
	70	66.8				15,600	16,500	20,900
170'	80	63.0				12,700	13,400	17,200
(51.82 m)	90 100	59.2 55.2			 	10,400 8,600	11,000 9,100	14,400 12,200
	110	51.0	······		 	7,100	7,600	10,400
	120	46.5				5,900	6,300	8,900
	130	41.6				4,800	5,300	7,600
	140	36.3		I	ļ	4,000	4,400 3,600	6,500 5,600
	150 160	30.1 22.5	N/A	N/A	ł	3,200 2,500	2,900	4,800
	170	10.7					2,300	4,000
	34	80.0		l i		41,700	43,600	52,900
l	35	79.7				40,500	42,300	51,400
	40	78.1			ļ	33,900	35,400	43,500
	50 60	74.8 71.5		ļ	ļ	24,900 19,400	26,100 20,400	32,500 25,400
	70	68.1				15,400	16,200	20,600
	80	64.7		·	· · · · · · · · · · · · · · · · · · ·	12,400	13,100	17,000
	90	61.1		.	N/A	10,100	10,800	14,200
180'	100	57.4		ļ	11/	8,300	8,900	11,900
(54.86 m)	110 120	53.5 49.4			ļ	6,800 5,600	7,300 6,100	10,100 8,600
	130	45.1			ł	4,600	5,000	7,300
	140	40.4		· · · · · · · · · · · · · · · · · · ·	†	3,700	4,100	6,300
	150	35.2		I 1	I 1	2,900	3,300	5,300
	160	29.3				2,300	2,600	4,500
	170 180	21.9 10.4			ļ		2,000 	3,800 3,200
	36	80.08					40,600	49,400
l	40	78.8			I		35,200	43,200
Į	50	75.7					25,900	32,200
1	60	72.5		ļ ļ	ļ ļ		20,100	25,100
ŀ	70 80	69.3 66.1	·····	 	ł		16,000 12,900	20,400 16,700
	90	62.7		† †	† †		10,500	13,900
190'	100	59.3]	İ			8,600	11,700
(57.91 m)	110	55.7		ļ .			7,100	9,800
	120	52.0		ļ	 		5,800	8,300
	130 140	48.0 43.8		ļ	ļ		4,700 3,800	7,100 6,000
ł	150	39.3		†·····	† 		3,000	5,100
	160	34.3		i			2,400	4,200
1	170	28.5		ļ i	ļ I		**	3,500
	180	21.3		ļ	ļ			2,900
	190	10.1						2,300
200'	38	80.0	₩		ļ . ļ			46,200
(60.96 m)	40	79.3	•		. w			43,000

Boom	Load	Boom		Сар		- On Tires - 1	mph	
Length	Radius	Angle	0+0	"A" + 0	"AB" + 0	"AB" + "A"	"ABC" + 0	"ABC" + "A"
(ft.)	(ft.)	(degree)	ctwt.	ctwt.	ctwt.	ctwt.	ctwt.	ctwt.
	60	73.4		A	A		A	24,800
1	70	70.4						20,100
	80	67.3	· · · · · · · · · · · · · · · · · · ·					16,400
Ī	90	64.2	I					13,600
ſ	100	61.0	· · · · · · · · · · · · · · · · · · ·		 			11,400
[110	57.6						9,600
200'	120	54.2		I	_			8,100
(60.96 m)	130	50.6						6,800
[140	46.7						5,700
ſ	150	42.7						4,800
[160	38.3			.			4,000
[170	33.4						3,300
1	180	27.7						2,600
[190	20.7			1			2,100
[200	9.9						
	39	80.0	N/A	N/A	N/A	N/A	N/A	43,500
	40	79.8				ļ		42,700
}	50	77.1		·				31,700
<u> </u>	60	74.2				4		24,500
- h	70	71.4						19,800
ŀ	80	68.5				·····		16,200
- h	90	65.5						13,300
-	100	62.5				·····		11,100
210'	110	59.4		·		·····		9,300
(64.01 m)	120	56.1						7,800
(01.01 111)	130	52.8		· · · · · · · · · · · · · · · · · · ·		‡····		6,500
-	140	49.3				ł		5,400
	150	45.6				• • • • • • • • • • • • • • • • • • • •		4,500
	160	41.6						3,700
<u> </u>	170	37.3		†····		·····		3,000
<u> </u>	180	32.5	·····		1			2,300
<u> </u>	190	27.0		· · · · · · · · · · · · · · · · · · ·	·	····		-,
<u> </u>	200	20.2		·	†	·····		
	210	9.6	······	·	·	├	······	

Working Range and Lift Crane Notes



Note: Rated lifting capacities are based on correct reeving. Deductions must be made for excessive reeving. Any reeving over minimum required is considered excessive and must be accounted for when making lifts.

General:

- 1. Rated lifting capacities in pounds as shown on lift charts pertain to the crane as originally manufactured and normally equipped. Modifications to the crane or use of optional equipment other than that specified can result in a reduction of capacity.
- 2. Construction equipment can be dangerous if improperly operated or maintained. Operation and maintenance of the crane must be in compliance with the information in the Operator's, Parts and Safety Manuals supplied with the crane. If these manuals are missing, order replacements through the distributor.
- 3. The operator and other personnel associated with the crane shall read and fully understand the latest applicable American National Standards Institute (ANSI) safety standards for cranes.
- 4. The maximum allowable lifting capacities are based on crane standing level on firm supporting surface.

Set-Up:

- 1. The crane shall be leveled on a firm supporting surface. Depending on the nature of the supporting surface, it may be necessary to have structural supports under the pontoons to spread the load to a larger bearing surface.
- 2. For required parts of line, see wire rope strength and winch performance tables in Crane Rating Manual.

Lift Crane Operation:

- 1. Capacities shown are in pounds and are not more than 85% of the tipping loads on outriggers or 75% of the tipping loads on tires with the crane standing level on firm supporting surface. A deduction must be made from these capacities for weight of hook block, hook, sling, grapple, load weighing device, etc. When using main hook while jib is attached, reduce capacities by values shown in Crane Rating Manual, See Operator's Manual for all limitations when raising or lowering attachment.
- 2. The capacities marked with an asterisk (*) are based on factors other than those which would cause a tipping condition.

- 3. For recommended reeving, parts of line, wire rope type and wire rope inspection, see wire rope strength chart, Operator's Manual and Parts Manual.
- 4. Load ratings are based on freely suspended loads and make no allowances for such factors as the effect of the wind, ground conditions, and operating speeds. The operator shall therefore reduce load ratings in order to take these conditions into account.
- 5. The 26' (7.92 m) live mast must be used for all capacities listed.
- 6. The least stable rated condition is over the
- 7. The jib cannot be used on a boom longer than 210' (64.01 m).
- 8. Maximum main boom length without jib is 240' (73.15 m).
- 9. Do not operate at radii and boom lengths where the Crane Rating Manual lists no capacity. Do not use longer booms or jibs than those listed in the Crane Rating Manual. Any of the above can cause a tipping condition, or boom and jib failure.
- 10. These capacities apply only to the crane as originally manufactured and normally equipped by Link-Belt Construction Equipment Company.

Tubular Jib Capacities

62" x 70" (1.57 x 1.78 m) Tube Boom - 30" x 36" (.75 x .91 m) Tube Jib - 360° Rotation - "ABC" + "A" Counterweights

		į				Jib .	Angle to	Boom			
		Jib		0 De	egrees		15 De	grees		30 Deg	grees
Boom	Jib	Load	Boom	Jib Pt.	Jib	Boom	Jib Pt.	Jib	Boom	Jib Pt.	Jib
Length	Length	Radius	Angle	Height	Capacity	Angle	Height	Capacity	Angle	Height	Capacity
feet)	(feet)	(feet)	(degree)	(feet)	(lbs.)	(degree)	(feet)	(lbs.)	(degree)	(feet)	(lbs.)
	30	30	78.0	133.9	29,400*						
	30	35	75.7	132.7	28,800*	79.1	132.5	26,300*			•••••
	30	40	73.4	131.3	28,100*	76.8	131.1	25,700*	79.8	129.4	22,200*
	30	50	68.8	127.8	26,800*	72.1	127.8	24,400*	75.0	126.0	20,000*
100'	30	60	64.0	123.4	25,500*	67.2	123.4	23,100*	70.1	121.6	18,300*
(30.48 m)	30	70	59.0	118.0	24,100*	62.2	118.0	21,700*	64.9	116.1	17,000*
(50.40 111)	30	80	53.7	111.3	22,700*	56.8	111.4	19,600*	59.4	109.3	15,800*
	30	90	48.0	103.1	20,800*	51.1	103.2	17,300*	53.5	100.9	14,900*
	30	100	41.7	93.0	18,300*	44.8	93.1	15,700*	46.9	90.4	14,100*
	30	110	34.6	80.2	15,900*	37.5	80.2	15,300*	10.0		
	30	120	25.8	63.0	15,300*			70,000			•••••
				55.5	,						
	40	30	78.9	143.9	26,400*						
	40	35	76.8	142.8	25,900*						
	40	40	74.7	141.5	25,300*	78.8	141.1	23,200*			
	40	50	70.4	138.2	24,200*	74.5	138.0	21,300*	78.2	135.8	16,900*
	40	60	66.0	134.1	22,800*	70.0	134.0	19,300*	73.7	131.8	15,400*
100'	40	70	61.4	129.1	20,800*	65.4	129.1	17,300*	68.9	126.7	14,000*
(30.48 m)	40	80	56.6	123.0	18,700*	60.6	123.1	15,600*	64.0	120.6	12,500*
	40	90	51.6	115.6	16,500*	55.5	115.8	14,000*	58.7	113.1	11,500*
	40	100	46.1	106.8	14,800*	50.0	107.0	12,300*	53.0	104.0	10,900*
	40	110	40.1	96.0	13,000*	43.9	96.2	11,400*			
	40	120	33.3	82.5	11,500*	36.9	82.5	10,600*			
	40	130	24.8	64.4	10,600*						***************************************
		20	70.0	4540	04.000*						
	50	30	79.6	154.0	24,000*						
	50	35	77.7	153.0	23,400*						
	50	40	75.7 71.7	151.8 148.7	22,900*	76.6	148.5	19,300*			•••••
	50	50			21,900* 20,800*	76.6		17,100*	76.0	142.3	12,300*
	50	60	67.6	144.9		72.5	144.8		76.8	137.7	11,200*
100'	50	70	63.4	140.3	18,700*	68.2	140.3	14,700*	72.4	132.1	10,000*
	50 50	80 90	59.1 54.5	134.7 128.0	16,300* 13,800*	63.8 59.2	134.8 128.3	12,300* 11,200*	67.9 63.1	125.4	8,800*
(30.48 m)								9,900*			
	50	100	49.7	120.1	11,800*	54.3	120.5		58.0	117.3	8,100*
	50 50	110 120	44.5 38.7	110.7 99.4	10,500* 9,000*	49.0 43.1	111.1 99.7	8,600* 7,900*	52.5	107.6	7,500*
		130	38.7	99.4 85.2	9,000° 8.000*	36.4	99.7 85.3	7,900° 7.200*			
	50 50	140	24.0	85.2 66.3	7,200*	30.4	65.3	7,200			
	. 50	140	24.0	00.3	7,200						
	.60	35	78.4	163.3	21.200*						
	60	40	76.6	162.2	20,700*						***************************************
	60	50	72.9	159.4	19,800*	78.4	159.2	18,000*			
	60	60	69.1	155.9	18,700*	74.5	155.9	15,800*	79.6	153.1	10,800*
	60	70	65.2	151.6	17,400*	70.6	151.7	13,400*	75.5	148.9	8,800*
	60	80	61.2	146.5	15,000*	66.6	146.7	11,000*	71.3	143.9	7,900*
100'	60	90	57.0	140.4	12,500*	62.4	140.8	8,800*	67.0	137.8	7,000*
(30.48 m)	60	100	52.7	133.3	9,900*	57.9	133.8	7,900*	62.4	130.6	6,100*
, , , , , , , , , , , , , , , , , , , ,	60	110	48.0	124.9	8,300*	53.2	125.5	7,000*	57.5	122.0	5,700*
	60	120	43.0	115.0	7,300*	48.1	115.6	5,900*	52.1	111.6	5,300*
	60	130	37.4	103.1	6,200*	42.4	103.6	5,600*			-,
	60	140	31.1	88.4	5,600*	35.9	88.7	5,100*			
	60	150	23.2	68.8	5,100*			-,			
	70	25	70.1	470.5							
100	70	35	79.1	173.7	18,700*						
100'	70	40	77.4	172.7	18,200*	00.0	170 1	4E 700*			***************************************
(30.48m)	70	50	73.9	170.1	17,300*	80.0	170.1	15,700*			

						Jib .	Angle to E	Boom			
		Jib		0 De	egrees		15 De	grees		30 Deg	grees
Boom	Jib	Load	Boom	Jib Pt.	Jib	Boom	Jib Pt.	Jib	Boom	Jib Pt.	Jib
_ength feet)	Length (feet)	Radius (feet)	Angle (degree)	Height (feet)	Capacity (lbs.)	Angle (degree)	Height (feet)	Capacity (lbs.)	Angle (degree)	Height (feet)	Capacity (lbs.)
	70	60	70.4	166.9	16,400*	76.4	167.1	14,600*			
	70	70	66.8	163.0	15,400*	72.7	163.3	12,900*	78.2	160.4	9,200*
	70	80	63.0	158.3	14,000*	69.0	158.7	11,100*	74.3	155.8	7,700*
	70	90	59.2	152.8	12,200*	65.1	153.4	9,300*	70.3	150.3	6,900*
100'	70	100	55.2	146.3	10,300*	61.0	147.0	7,700*	66.1	143.8	6,100*
(30.48 m)	70	110	51.0	138.8	8,300*	56.8	139.6	6,900*	61.7	136.2	5,200*
	70	120	46.5	130.0	7,200*	52.2	130.9	6,000*	56.9	127.1	4,700*
	70	130	41.6	119.7	6,300*	47.3	120.5	5,000*	51.7	116.2	4,400*
	70	140	36.3	107.3	5,200*	41.8	108.1	4,600*	45.8	102.9	4,000*
	70	150	30.1	92.0	4,600*	35.5	92.5	4,200*			•
	70	160	22.5	71.8	4,100*						
	30	30	78.9	144.1	29,700*						
	30	35	76.8	143.0	29,100*	79.9	142.7	26,500*			
	30	40	74.7	141.7	28,500*	77.8	141.5	25,900*			
	. 30	50	70.4	138.5	27,300*	73.4	138.4	24,800*	76.2	136.6	20,400*
	30	60	66.0	134.5	26,000*	69.0	134.4	23,600*	71.6	132.6	18,800*
110'	30	70	61.4	129.5	24,800*	64.4	129.5	22,400*	66.9	127.6	17,400*
(33.53 m)	30 ^	80	56.6	123.5	23,500*	59.6	123.5	20,700*	62.0	121.5	16,300*
	30	90	51.6	116.2	22,200*	54.5	116.3	18,600*	56.8	114.1	15,300*
	30	100	46.1	107.4	20,100*	49.0	107.5	16,400*	51.1	105.1	14,600*
	30	110	40.1	96.7	17,700*	42.9	96.8	15,600*			
	30	120	33.3	83.3	15,800*	36.0	83.2	15,200*			
	30	130	24.8	65.2	15,200*						
	40	30	79.6	154.1	26,600*						
	40	35	77.7	153.0	26,100*						
	40	40	75.7	151.8	25,600*	79.6	151.4	23,400*			
	40	50	71.7	148.8	24,500*	75.6	148.6	21,800*	79.1	146.3	17,100*
	40	60	67.6	145.0	23,500*	71.5	144.9	20,000*	74.9	142.6	15,700*
	40	70	63.4	140.4	21,700*	67.2	140.3	18,100*	70.5	138.0	14,500*
110'	40	80	59.1	134.8	19,800*	62.8	134.8	16,300*	66.0	132.4	13,100*
(33.53 m)	40	90	54.5	128.2	17,800*	58.2	128.3	14,900*	61.3	125.7	11,800*
	40	100	49.7	120.3	16,000*	53.3	120.5	13,300*	56.2	117.6	11,300*
	40	110	44.5	110.9	14,300*	48.1	111.1	11,900*	50.7	107.9	10,600*
	40	120	38.7	99.6	12,500*	42.2	99.7	11,200*			
	40	130	32.1	85.4	11,400*	35.5	85.4	10,400*			
	40	140	24.0	66.6	10,500*						
	50	35	78.4	163.2	23,700*						
	50	40	76.6	162.1	23,200*						
	50	50	72.9	159.3	22,200*	77.4	159.0	19,800*			
	50	60	69.1	155.7	21,200*	73.6	155.6	17,700*	77.7	152.9	12,600*
	50	70	65.2	151.4	19,700*	69.7	151.4	15,600*	73.7	148.7	11,500*
110'	50	80	61.2	146.3	17,500*	65.7	146.3	13,300*	69.5	143.6	10,400*
(33.53 m)	50	90	57.0	140.2	15,200*	61.4	140.3	11,700*	65.2	137.4	9,300*
	50	100	52.7	133.0	12,800*	57.0	133.3	10,600*	60.6	130.2	8,400*
	50	110	48.0	124.7	11,400*	52.3	124.9	9,400*	55.7	121.6	7,900*
	50	120	43.0	114.7	10,100*	47.2	115.0	8,400*	50.4	111.2	7,300*
	50	130	37.4	102.8	8,700*	41.6	103.0	7,800*			
	50	140	31.1	88.0	7,900*	35.0	88.0	7,100*			
	50	150	23.2	68.4	7,100*						
	60	35	79.1	173.5	21,400*						
110'	60	40	77.4	172.5	21,000*						
(33.53 m)	60	50	73.9	169.8	20,000*	79.1	169.6	18,200*			

						Jib A	Angle to	Boom			
		Jib			egrees			grees		30 Deg	
Boom Length (feet)	Jib Length (feet)	Load Radius (feet)	Boom Angle (degree)	Jib Pt. Height (feet)	Jib Capacity (lbs.)	Boom Angle (degree)	Jib Pt. Height (feet)	Jib Capacity (lbs.)	Boom Angle (degree)	Jib Pt. Height (feet)	Jib Capacity (lbs.)
	60	60	70.4	166.5	19,100*	75.5	166.5	16,400*			
	60	70	66.8	162.6	18,100*	71.9	162.6	14,200*	76.5	159.7	8,900*
	60	80	63.0	157.8	16,100*	68.1	158.0	11,900*	72.6	155.0	8,200*
	60	90	59.2	152.2	13,800*	64.2	152.5	9,600*	68.6	149.5	7,400*
110'	60	100	55.2	145.7	11,400*	60.2	146.1	8,300*	64.4	142.9	6,500*
(33.53 m)		110	51.0	138.1	8,900*	55.9	138.6	7,500*	60.0	135.1	5,800*
	60	120	46.5	129.3	8,000*	51.3	129.8	6,600*	55.2	126.0	5,500*
	60	130	41.6	118.9	7,100*	46.4	119.4	5,800*	50.0	115.1	5,200*
	60	140	36.3	106.4	6,000*	40.9	106.9	5,500*			
	60 60	150 160	30.1 22.5	91.1 70.8	5,500* 5,000*	34.6	91.2	5,000*			
	70	35	79.7	183.9	18,900*						
	70	40	79.7 78.1	182.9	18,400*						
	70	50	74.8	180.5	17,500*						
	70	60	71.5	177.5	16,700*	·77.2	177.5	15,000*			
	70	70	68.1	173.8	15,800*	73.8	174.0	13,400*	79.0	171.0	9,500*
	70	80	64.7	169.4	14,700*	70.3	169.8	11,700*	75.3	166.7	7,900*
	70	90	61.1	164.3	13,100*	66.6	164.8	10,000*	71.6	161.7	7,200*
110'	70	100	57.4	158.3	11,300*	62.9	158.9	8,300*	67.7	155.7	6,400*
(33.53 m)	70	110	53.5	151.4	9,500*	59.0	152.1	7,300*	63.7	148.7	5,600*
`	70	120	49.4	143.5	7,800*	54.9	144.2	6,500*	59.4	140.5	4,900*
	70	130	45.1	134.2	6,900*	50.5	135.0	5,600*	54.8	130.9	4,600*
	70	140	40.4	123.4	6,000*	45.7	124.2	4,900*	49.7	119.4	4,200*
	70	150	35.2	110.5	5,000*	40.4	111.2	4,500*			
	70	160	29.3	94.6	4,600*	34.2	95.0	4,100*			
	70	170	21.9	73.7	4,100*						
	30	35	78.4	163.5	29,600*			•••••			
	30	40	76.6	162.4	29,100*	79.3	162.1	26,400*			
	30	50	72.9	159.6	28,000*	75.6	159.4	25,400*	78.0	157.6	21,100*
	30	60	69.1	156.1	26,900*	71.8	156.0	24,300*	74.1	154.2	19,500*
	30	70	65.2	151.9	25,800*	67.9	151.8	23,300*	70.2	149.9	18,200*
130'	30	80	61.2	146.8	24,700*	63.8	146.8	22,200*	66.0	144.9	17,100*
	30 30	90 1 00	57.0	140.8	23,600*	59.6	140.9	20,700*	61.7	138.8	16,200*
(39.62 m)			52.7	133.8	22,000	55.2	133.8	18,900*	57.2	131.6	15,400*
	30 30	110 120	48.0 43.0	125.4 115.6	19,100 16,700	50.5 45.5	125.5 115.6	17,000* 15,800*	52.4 47.2	123.1 112.9	14,700*
ľ	30	130	37:4	103.7	14,700	39.8	103.7	14,900	77.4	112.8	14,100*
ľ	30	140	31.1	89.0	13,000	33.4	88.8	13,200			
	30	150	23.2	69.5	11,600	00.4	00.0	10,200			
	40	35	79.1	173.5	26,500*						
İ	40	40	77.4	172.4	26,100*			•••••			
	40	50	73.9	169.8	25,100*	77.3	169.4	22,600*			
l	40	60	70.4	166.5	24,200*	73.8	166.2	21,000*	76.8	163.8	16,200*
ĺ	40	70	66.8	162.5	23,200*	70.1	162.3	19,400*	73.1	159.9	15,100*
	40	80	63.0	157.7	21,600*	66.4	157.6	17,700*	69.2	155.1	14,100*
	40	90	59.2	152.1	19,900*	62.5	152.1	16,200*	65.3	149.5	12,900*
130'	40	100	55.2	145.6	18,100*	58.5	145.7	14,900*	61.1	142.9	11,800*
(39.62 m)		110	51.0	138.0	16,400*	54.2	138.1	13,600*	56.7	135.2	11,300*
ļ	40	120	46.5	129.2	15,000*	49.7	129.3	12,200*	52.0	126.1	10,800*
	40	130	41.6	118.8	13,400*	44.8	118.8	11,500*			
	40	140	36.3	106.3	11,900*	39.3	106.3	10,900*			
	40	150	30.1	91.0	11,200*						
	40	160	22.5	70.7	10,300*						

1						Jib A	Angle to E	Boom			
		Jib		0 De	egrees		15 De	grees		30 Deg	rees
Boom	Jib	Load	Boom	Jib Pt.	Jib	Boom	Jib Pt.	Jib	Boom	Jib Pt.	Jib
Length (feet)	Length (feet)	Radius (feet)	Angle (degree)	Height (feet)	Capacity (lbs.)	Angle (degree)	Height (feet)	Capacity (lbs.)	Angle (degree)	Height (feet)	Capacity (lbs.)
· ,	50	35	79.7	183.6	24,000*	1					
t	50	40	78.1	182.6	23,600*			•••••			
t	50	50	74.8	180.1	22,700*	78.9	179.7	20,600*			
ł	50	60	71.5	177.0	21,800*	75.5	176.7	18,700*	79.2	173.9	13,500
ł	50	70	68.1	173.3	20,900*	72.1	173.1	16,900*	75.7	170.2	12,000
ł	50	80	64.7	168.8	19,400*	68.6	168.7	15,000*	72.1	165.8	11,100
ł	50	90	61.1	163.6	17,400*	65.0	163.6	13,000*	68.4	160.6	10,100
130'	50	100	57.4	157.5	15,400*	61.3	157.6	11,700*	64.5	154.6	9,200
(39.62 m)	50	110	53.5	150.6	13,300*	57.4	150.7	10,700*	60.5	147.5	8,400
(39.02 111)	50	120	49.4	142.5	11,700*	53.3	142.7	9,700*	56.3	139.2	7,900
f	50	130	45.1	133.2	10,700*	48.9	133.4	8,600*	51.7	129.6	7,400
ł	50	140	40.4	122.3	9,500*	44.1	122.5	8,000*		123.0	7,400
ł	50	150	35.2	109.3	8,400*	38.8	109.4	7,500*			
ł	50	160	29.3	93.4	7,700*	50.0	103.4	7,300			
ł	50	170	21.9	72.4	7,700*						
	50	170	21.3	12.4	7,000						
	60	40	78.8	192.9	21,300*						
İ	60	50	75.7	190.6	20,500*						•••••
ŀ	60	60	72.5	187.7	19,700*	77.1	187.4	17,300*		·····	
İ	60	70	69.3	184.2	18,800*	73.9	184.1	15,400*	78.0	181.0	9,900
	60	80	66.1	180.0	17,400*	70.6	180.0	13,400*	74.7	176.9	8,600
Ì	60	90	62.7	175.1	15,900*	67.2	175.3	11,400*	71.2	172.1	7,900
ŀ	60	100	59.3	169.5	13,800*	63.8	169.8	9,300*	67.6	166.5	7,200
130'	60	110	55.7	163.1	11,700*	60.1	163.4	8,300*	63.9	160.0	6,400°
(39.62 m)	60	120	52.0	155.7	9,500*	56.4	156.1	7,600*	60.0	152.5	5,800
(39.02 111)	60	130	48.0	147.3	8,300*	52.4	147.7	6,800*	55.8	143.7	5,600
ŀ	60	140	43.8	137.5	7,500*	48.1	138.0	5,900*	51.4	133.6	5,300
ŀ	60	150	39.3	126.2	6,600*	43.5	126.6	5,600*	31.4	133.0	3,300
}	60	160	34.3	112.8	5,800*	38.3	113.0	5,300*			
}	60	170	28.5	96.3	5,400*	30.3	110.0	5,300			
}	60	180	21.3	74.7	5,000*						
	- 00	100	21.0	74.7	3,000						
	70	40	79.3	203.3	18,700*						
1	70	50	76.4	201.2	18,000*						***************************************
1	70	60	73.4	198.5	17,200*	78.5	198.4	15,300*			
1	70	70	70.4	195.2	16,400*	75.5	195.2	14,200*			•••••
1	70	80	67.3	191.3	15,500*	72.4	191.5	12,700*	77.0	188.3	8,700
1	70	90	64.2	186.8	14,100*	69.2	187.1	11,300*	73.7	183.8	7,600
	70	100	61.0	181.6	12,900*	66.0	182.0	9,700*	70.4	178.6	6,900*
130'	70	110	57.6	175.7	11,500*	62.6	176.2	8,200*	66.9	172.7	6,200*
(39.62 m)	70	120	54.2	168.9	9,800*	59.1	169.5	7,300*	63.3	165.8	5,500*
	70	130	50.6	161.2	8,200*	55.4	161.9	6,600*	59.4	157.9	4,900*
Ì	70	140	46.7	152.4	7,300*	51.6	153.1	5,800*	55.4	148.8	4,600
İ	70	150	42.7	142.3	6,500*	47.4	143.0	5,000*	51.1	138.1	4,300
1	70	160	38.3	130.5	5,600*	42.9	131.2	4,700*	46.3	125.6	4,000
İ	70	170	33.4	116.7	4,800*	37.9	117.1	4,300*			
İ	70	180	27.7	99.7	4,500*		·····				
	70	190	20.7	77.5	4,000*						
									1		
ļ	30	35	79.7	183.9	29,900*						
ļ	30	40	78.1	182.9	29,500*						
[30	50	74.8	180.4	28,500*	77.3	180.2	25,800*	79.4	178.3	21,700
150'	30	60	71.5	177.4	27,600*	73.9	177.2	24,900*	76.0	175.3	20,200*
(45.72 m)	30	70	68.1	173.7	26,600*	70.5	173.6	24,000*	72.6	171.6	18,900*
1	30	80	64.7	169.3	25,600*	67.0	169.2	23,100*	69.0	167.3	17,800*
ſ	30	90	61.1	164.2	24,700*	63.4	164.1	22,100*	65.3	162.1	16,900*

						Jib .	Angle to E	Boom			
		Jib		0 De	egrees		15 De			30 Deg	grees
Boom	Jib	Load	Boom	Jib Pt.	Jib	Boom	Jib Pt.	Jib	Boom	Jib Pt.	Jib
	Length (feet)	Radius (feet)	Angle (degree)	Height (feet)	Capacity (lbs.)	Angle (degree)	Height (feet)	Capacity (lbs.)	Angle (degree)	Height (feet)	Capacity (lbs.)
	30	100	57.4	158.2	21,400	59.7	158.2	20,700*	61.5	156.1	16,100*
	30	110	53.5	151.3	18,500	55.8	151.3	18,900	57.6	149.0	15,400*
	30	120	49.4	143.3	16,100	51.7	143.3	16,500	53.4	140.9	14,700*
150'	30	130	45.1	134.0	14,200	47.3	134.1	14,400	48.9	131.4	14,200*
(45.72 m)	30	140	40.4	123.2	12,500	42.6	123.2	12,700			
	30	150	35.2	110.3	11,000	37.3	110.2	11,200			
	30	160	29.3	94.4	9,800						
	30	170	21.9	73.5	8,700						
	40	40	78.8	192.9	26,400*						
	40	50	75.7	190.5	25,600*	78.7	190.1	23,200*			
	40	60	72.5	187.6	24,800*	75.6	187.3	21,800*	78.3	184.8	16,700*
	40	70	69.3	184.1	23,900*	72.4	183.8	20,400*	75.0	181.3	15,600*
	40	80	66.1	179.9	22,900*	69.1	179.7	18,900*	71.7	177.2	14,700*
	40	90	62.7	175.1	21,400*	65.7	175.0	17,400*	68.2	172.4	13,800*
	40	100	59.3	169.5	19,900*	62.2	169.4	16,100*	64.7	166.7	12,700*
150'	40	110	55.7	163.0	18,300*	58.6	163.0	15,000*	61.0	160.2	11,800*
(45.72 m)	40	120	52.0	155.6	16,300	54.9	155.7	13,800*	57.1	152.7	11,400*
	40	130	48.0	147.2	14,300	50.9	147.2	12,600*	53.0	144.0	10,900*
	40	140	43.8	137.4	12,600	46.6	137.5	11,700*	48.6	134.0	10,400*
ļ	40	150	39.3	126.1	11,200	42.0	126.1	11,200*			
	40	160	34.3	112.6	10,000	36.9	112.5	10,200			
	40	170	28.5	96.2	8,900						
	50	40	79.3	203.0	23,900*						
	50	50	76.4	200.8	23,100*			10 000+			
	50	60	73.4	198.0	22,300*	77.1	197.6	19,600*			10 100+
	50	70	70.4	194.7	21,500*	74.0	194.4	17,900*	77.2	191.5	12,400*
	50	80	67.3	190.7	20,200*	70.9	190.5	16,200*	74.1	187.6	11,600*
	50	90	64.2	186.2	18,600*	67.8	186.1	14,500*	70.8	183.0	10,700*
450	50	100	61.0	180.9	17,200*	64.5	180.9	12,700*	67.5	177.8 171.7	9,900*
150'	50	110	57.6	174.9	15,500*	61.1	174.9	11,700*	64.1		9,000*
(45.72 m)	50	120	54.2	168.0	13,600*	57.6	168.1	10,800* 9,900*	60.5	164.8	8,400* 8,000*
	50	130	50.6	160.3	12,000*	54.0 50.1	160.4 151.5	• 8,900*	56.7 52.7	156.8 147.7	7,500*
	50 50	140 150	46.7 42.7	151.4 141.2	11,100* 10.000*	46.0	141.3	8,200*	48.4	137.1	7,500 7,100*
	50 50	160	38.3	129.4	8,900*	41.5	129.5	7,800*	+0.4	107.1	7,100
	50 50	170	33.4	115.5	8,200*	36.5	115.4	7,800*			
	50	180	27.7	98.4	7,600*	, 55.5	110.4	1,200			
	60	40	79.8	213.3	21,600*						
	60	50	77.1	211.2	20,900*	••••					
	60	60	74.2	208.6	20,100*	78.4	208.2	18,000*			
	60	70	71.4	205.4	19,300*	75.5	205.2	16,400*	79.3	202.0	10,600*
	60	80	68.5	201.7	17,800*	72.6	201.6	14,600*	76.3	198.4	8,900*
	60	90	65.5	197.4	16,300*	69.6	197.4	12,800*	73.2	194.1	8,300*
	60	100	62.5	192.5	15,000*	66.5	192.6	11,000*	70.1	189.2	7,700*
	60	110	59.4	186.9	13,800*	63.4	187.0	9,100*	66.8	183.6	7,000*
150'	60	120	56.1	180.5	11,900*	60.1	180.7	8,300*	63.5	177.1	6,300*
(45.72 m)	60	130	52.8	173.3	9,900*	56.7	173.6	7,700*	60.0	169.8	5,800*
	60	140	49.3	165.1	8,600*	53.2	165.5	7,000*	56.3	161.4	5,600*
	60	150	45.6	155.9	7,800*	49.4	156.2	6,200*	52.4	151.8	5,300*
	60	160	41.6	145.3	7,000*	45.4	145.7	5,800*	48.2	140.7	5,100*
	60	170	37.3	133.1	6,200*	41.0	133.4	5,500*			
	60	180	32.5	118.7	5,700*	36.2	118.8	5,200*			
	60	190	27.0	101.2	5,300*	1				1	

						Jib /	Angle to I	Boom			
		Jib		0 De	egrees	T	15 De	grees		30 Deg	rees
3oom	Jib	Load	Boom	Jib Pt.	Jib	Boom	Jib Pt.	Jib	Boom	Jib Pt.	Jib
.ength	Length	Radius	Angle	Height	Capacity	Angle	Height	Capacity	Angle	Height	Capacity
eet)	(feet)	(feet)	(degree)	(feet)	(lbs.)	(degree)	(feet)	(lbs.)	(degree)	(feet)	(lbs.)
	70	50	77.7	221.7	18,300*						
- 1	70	60	75.0	219.3	17,600*	79.6	219.0	15,600*		***************************************	
	70	70	72.3	216.3	16,900*	76.9	216.2	14,800*			***************************************
	70	80	69.5	212.8	16,000*	74.1	212.9	13,500*	78.3	209.5	9,200*
	70	90	66.7	208.8	14,500*	71.3	208.9	12,200*	75.4	205.5	7,900*
	70	100	63.8	204.2	13,200*	68.4	204.4	10,900*	72.4	200.9	7,300*
	70	110	60.9	198.9	12,100*	65.4	199.3	9,500*	69.3	195.7	6,700*
50'	70	120	57.9	193.0	11,100*	62.3	193.5	8,000*	66.2	189.7	6,100*
45.72 m)	70	130	54.7	186.3	10,100*	59.2	186.9	7,400*	62.9	182.9	5,400*
,	70	140	51.5	178.8	8,600*	55.9	179.4	6,700*	59.5	175.2	4,900*
	70	150	48.1	170.4	7,500*	52.4	171.0	6,000*	55.9	166.5	4,600*
	70	160	44.5	160.8	6,800*	48.8	161.4	5,300*	52.1	156.5	4,400*
	70	170	40.6	149.9	6,000*	44.9	150.4	4,800*	48.0	145.0	4,100*
	70	180	36.4	137.3	5,200*	40.6	137.7	4,500*			
	70	190	31.8	122.5	4,700*	35.8	122.7	4,200*		·····	•••••
	70	200	26.4	104.5	4,400*					····	
$\neg \neg$	30	40	79.3	203.3	29,800*						
	30	50	76.4	203.3	29,000*	78.6	200.8	26,200*			
	30	60	73.4	198.4	28,100*	75.6	198.1	25,400*	77.5	196.2	20,700*
								25,400*			
	30	70	70.4	195.1	27,300*	72.6	194.9		74.4	193.0	19,500*
	30	80	67.3	191.2	26,400*	69.5	191.1	23,700*	71.3	189.1	18,400*
	30	90	64.2	186.7	24,300	66.3	186.6	22,900*	68.1	184.6	17,500*
4701	30	100	61.0	181.5	20,900	63.1	181.4	21,400	64.8	179.4	16,700*
170'	30	110	57.6	175.5	18,000	59.7	175.5	18,400	61.4	173.3	16,000*
(51.82 m)	30	120 130	54.2	168.7	15,600	56.2	168.8	16,000 13,900	57.8	166.5	15,400* 14,200
	30 30	140	50.6 46.7	161.0 152.2	13,600 11,900	52.6 48.7	161.0 152.2	12,200	54.1	158.6	12,400
		150		142.1	10,400			10,700	50.2	149.6	12,400
	30		42.7			44.6	142.1				
	30 30	160 170	38.3 33.4	130.3 116.4	9,200 8,100	40.2 35.2	130.3 116.3	9,400			
	30	180	27.7	99.5	7,100	35.2	110.3	8,300			
	40		70.0	212.2	00.700*						
ŀ	40	40	79.8	213.3	26,700*	70.0	040.7	00 500*			
-	40	50	77.1	211.2	26,000*	79.8	210.7	23,500*			47.400+
ŀ	40	60	74.2	208.5	25,200*	77.0	208.1	22,400*	79.5	205.6	17,100*
ŀ	40	70	71.4	205.4	24,400*	74.1	205.0	21,100*	76.6	202.5	16,000*
-	40	80	68.5	201.7	23,700*	71.2	201.4	19,800*	73.6	198.8	15,200*
-	40	90	65.5	197.4	22,600*	68.2	197.2	18,500*	70.5	194.5	14,400*
170	40	100	62.5	192.4	20,500*	65.2	192.3	17,200*	67.4	189.6	13,600*
170'	40	110	59.4	186.8	18,100	62.0	186.7	16,100*	64.2	183.9	12,600*
(51.82 m)	40	120	56.1	180.4	15,700	58.8	180.4	15,000*	60.9	177.5	11,800*
	40	130	52.8	173.2	13,700	55.4	173.2	14,000*	57.4	170.2	11,400*
	40	140	49.3	165.1	12,100	51.8	165.1	12,400	53.8	161.8	11,000*
	40	150	45.6	155.8	10,600	48.1	155.8	10,900	49.9	152.3	10,500*
	40	160	41.6	145.2	9,400	44.1	145.2	9,600			
	40 40	170	37.3	133.0	8,300	39.7	132.9	8,500			
	40	180 190	32.5 27.0	118.6 101.1	7,300 6,400	34.9	118.4	7,500			
	E0		77.7	001.4					+ +		
	50	50	77.7	221.4	23,400*	70.0	040 4	00 000*			
	50	60	75.0	218.9	22,700*	78.3	218.4	20,200*			40 400+
70'	50	70	72.3	215.8	22,000*	75.5	215.5	18,700*	78.5	212.4	13,100*
(51.82 m)	50	80	69.5	212.3	20,500*	72.8	212.0	17,200*	75.7	209.0	12,000*
	50	90	66.7	208.2	18,900*	69.9	208.0	15,700*	72.8	204.9	11,200*
	50	100	63.8	203.5	17,500*	67.0	203.4	14,100*	69.8	200.3	10,500*

						Jib /	Angle to	Boom			
		Jib			egrees			grees		30 Deg	
Boom	Jib	Load	Boom	Jib Pt.	Jib	Boom	Jib Pt.	Jib	Boom	Jib Pt.	Jib
.ength ieet)	Length (feet)	Radius (feet)	Angle (degree)	Height (feet)	Capacity (lbs.)	Angle (degree)	Height (feet)	Capacity (lbs.)	Angle (degree)	Height (feet)	Capacity (lbs.)
	50	110	60.9	198.2	16,300*	64.1	198.2	12,500*	66.8	194.9	9,700*
	50	120	57.9	192.2	15,100*	61.0	192.2	11,600*	63.7	188.9	8,900*
	50	130	54.7	185.5	13,900	57.9	185.5	10,800*	60.4	182.1	8,400*
	50	140	51.5	177.9	12,200	54.6	178.0	10,000*	57.0	174.3	8,000*
170'	50	150	48.1	169.4	10,700	51.1	169.5	9,100*	53.5	165.6	7,600*
(51.82 m)	50	160	44.5	159.7	9,500	47.5	159.8	8,400*	49.7	155.6	7,200*
	50	170	40.6	148.8	8,400	43.6	148.8	8,000*			
	50	180	36.4	136.1	7,400	39.3	136.1	7,500*		***************************************	
	50	190	31.8	121.3	6,600	34.6	121.1	6,800			
	50	200	26.4	103.2	5,800						
	60	50	78.2	231.7	21,200*						
	60	60	75.6	229.3	20,500*	79.4	228.9	18,300*			
	60	70	73.1	226.5	19,800*	76.8	226.1	17,200*			
	60	80	70.4	223.1	18,100*	74.2	222.9	15,600*	77.6	219.5	9,600*
	60	90	67.8	219.2	16,600*	71.5	219.1	14,000*	74.8	215.7	8,600*
	60	100	65.0	214.8	15,200*	68.8	214.8	12,300*	72.0	211.3	8,100*
	60	110	62.3	209.8	14,100*	66.0	209.9	10,600*	69.1	206.3	7,500*
170'	60	120	59.4	204.2	13,000*	63.1	204.3	8,900*	66.2	200.7	6,900*
(51.82 m)	60	130	56.5	197.9	12,100*	60.1	198.1	8,300*	63.1	194.3	6,300*
, ,	60	140	53.4	190.8	10,300*	57.0	191.0	7,700*	60.0	187.1	5,800*
	60	150	50.3	182.9	8,800*	53.8	183.2	7,100*	56.7	179.0	5,600*
	60	160	46.9	174.0	8,100*	50.5	174.3	6,400*	53.2	169.8	5,400*
	60	170	43.4	164.0	7,400*	46.9	164.3	5,900*	49.5	159.4	5,100*
	60	180	39.7	152.7	6,700*	43.1	152.9	5,600*			
	60	190	35.6	139.7	5,900*	38.9	139.8	5,300*			
	60	200	31.0	124.4	5,600*	34.3	124.3	5,000*			•••••
	60	210	25.8	105.9	5,200						
	70	50	78.7	242.1	18,600*						
	70	60	76.2	239.9	17,900*						
	70	70	73.8	237.2	17,300*	78.0	237.0	15,200*			
	70	80	71.3	234.1	16,200*	75.5	234.0	14,200*	79.3	230.4	9,500*
	70	90	68.7	230.4	14,700*	72.9	230.4	13,000*	76.7	226.9	8,500*
	70	100	66.1	226.3	13,500*	70.3	226.4	11,800*	74.0	222.8	7,700*
	70	110	63.5	221.6	12,400*	67.7	221.8	10,500*	71.3	218.1	7,100*
	70	120	60.8	216.3	11,400*	64.9	216.6	9,300*	68.5	212.8	6,600*
170'	70	130	58.0	210.4	10,500*	62.1	210.7	7,900*	65.6	206.8	6,000*
(51.82 m)		140	55.2	203.8	9,700*	59.3	204.2	7,400*	62.6	200.1	5,400*
	70	150	52.2	196.4	8,900*	56.3	196.9	6,800*	59.6	192.6	4,900*
	70	160	49.1	188.2	7,800*	53.1	188.7	6,100*	56.3	184.1	4,500*
	70	170	45.9	179.0	7,100*	49.9	179.6	5,500*	52.9	174.6	4,100*
	70	180	42.5	168.7	6,400*	46.4	169.3	4,900*	49.3	163.8	3,600*
	70	190	38.8	157.1	5,700*	42.6	157.5	4,600*			
	70	200	34.8	143.7	4,900*	38.6	144.0	4,400*			
	70	210	30.4	128.1	4,600*	34.0	128.1	4,100*			•••••
	70	220	25.3	109.1	4,300*		•				
	30	50	77.7	221.6	29,300*	79.6	221.3	26,500*			
	30	60	75.0	219.2	28,600*	76.9	218.9	25,700*	78.7	216.9	21,200*
	30	70	72.3	216.2	27,800*	74.2	216.0	25,000*	75.9	214.0	20,000*
190'	30	80	69.5	212.7	27,000*	71.4	212.5	24,200*	73.1	210.6	19,000*
(57.91 m)		90	66.7	208.7	23,700	68.6	208.6	23,500*	70.3	206.5	18,100*
	30	100	63.8	204.1	20,300	65.7	204.0	20,900	67.3	201.9	17,300*
	30	110	60.9	198.8	17,400	62.8	198.7	17,900	64.3	196.6	16,600*
	•	120	57.9	192.9	15,000	59.7	192.8	15,400	61.2	190.6	15,800

						Jib /	Angle to I	Boom			
		Jib			egrees		15 De	grees		30 Deg	
Boom	Jib	Load	Boom	Jib Pt.	Jib	Boom	Jib Pt.	Jib	Boom	Jib Pt.	Jib
Length (feet)	Length (feet)	Radius (feet)	Angle (degree)	Height (feet)	Capacity (lbs.)	Angle (degree)	Height (feet)	Capacity (lbs.)	Angle (degree)	Height (feet)	Capacity (lbs.)
	30	130	54.7	186.2	13,000	56.6	186.2	13,400	58.0	183.9	13,700
	30	140	51.5	178.7	11,300	53.3	178.7	11,600	54.7	176.2	11,900
	30	150	48.1	170.2	9,900	49.9	170.2	10,200	51.2	167.6	10,400
190'	30	160	44.5	160.6	8,600	46.2	160.6	8,900	47.5	157.7	9,000
(57.91 m)		170	40.6	149.7	7,500	42.4	149.6	7,700			
	30	180	36.4	137.1	6,500	38.1	136.9	6,700			
	30	190	31.8	122.3	5,700	33.4	122.0	5,800			
	30	200	26.4	104.3	4,900						
	40	50	78.2	231.7	26,300*						
	40	60	75.6	229.3	25,600*	78.2	228.8	22,900*			
	40	70	73.1	226.4	24,900*	75.6	226.0	21,800*	77.8	223.4	16,400*
	40	80	70.4	223.1	24,200*	72.9	222.7	20,600*	75.1	220.1	15,600*
	40	90	67.8	219.2	23,400*	70.2	218.9	19,400*	72.4	216.3	14,800*
	40	100	65.0	214.8	20,500	67.5	214.5	18,200*	69.6	211.8	14,100*
400	40	110	62.3	209.7	17,500	64.7	209.6	17,000*	66.8	206.8	13,400*
190'	40	120	59.4	204.1	15,100	61.8	204.0	15,700	63.8	201.2	12,400*
(57.91 m)	40	130	56.5	197.8	13,100	58.9	197.7	13,700	60.8	194.8	11,400*
	40	140	53.4	190.7	11,500	55.8	190.7	11,900	57.7	187.6	10,100*
	40	150	50.3	182.8	10,000	52.6	182.8	10,400	54.4	179.5	9,000*
	40	160	46.9	173.9	8,800	49.3	173.9	9,100	51.0	170.5	8,200*
	40	170	43.4	163.9	7,700	45.7	163.9	8,000	47.3	160.2	7,300*
	40 40	180 190	39.7 35.6	152.6 139.6	6,700 5,800	41.9 37.8	152.5 139.4	7,000			
	40	200	31.0	124.3	5,800	37.0	139.4	6,100			
ı	40	210	25.8	105.8	4,400						
	50	50	78.7	241.8	23,700*						
	50	60	76.2	239.5	23,100*	79.3	239.0	20,700*			•••••
	50	70	73.8	236.8	22,400*	76.8	236.3	19,400*	79.5	233.2	13,600*
	50	80	71.3	233.6	20,500*	74.3	233.2	18,100*	76.9	230.1	12,300*
	50	90	68.7	229.9	18,900*	71.7	229.6	16,700*	74.3	226.4	11,600*
	50	100	66.1	225.7	17,600*	69.1	225.4	15,200*	71.7	222.2	11,000*
	50	110	63.5	220.9	16,300*	66.5	220.7	13,800*	69.0	217.5	10,300*
	50	120	60.8	215.5	15,200*	63.7	215.4	12,300*	66.2	212.1	9,600*
190'	50	130	58.0	209.6	13,300	60.9	209.5	11,600*	63.3	206.1	8,800*
(57.91 m)	50	140	55.2	202.9	11,600	58.1	202.9	10,900*	60.4	199.4	8,000*
į	50	150	52.2	195.5	10,100	55.1	195.5	10,100*	57.3	191.8	7,100*
	50	160	49.1	187.2	8,900	52.0	187.3	9,300	54.1	183.4	6,400*
	50	170	45.9	178.0	7,800	48.7	178.1	8,200	50.7	173.9	5,700*
	50	180	42.5	167.7	6,800	45.2	167.7	7,200			
	50	190	38.8	155.9	6,000	41.5	155.9	6,300			
	50	200	34.8	142.5	5,200	37.5	142.4	5,400			
	50 50	210 220	30.4 25.3	126.8 107.8	4,500 3,900						
	60 60	50 60	79.2 76.8	252.1 249.9	21,400* 20,800*						
	60	60 70	76.6 74.4	249.9	19,800*	77.9	246.9	17,400*			
	60	80	72.0	244.3	18,100*	75.5	243.9	16,100*	78.6	240.5	10,200*
ŀ	60	90	69.6	240.7	16,700*	73.1	240.5	14,900*	76.2	237.0	8,900*
190'	60	100	67.2	236.7	15,400*	70.6	236.6	13,400*	73.6	233.1	8,400*
(57.91 m)	60	110	64.6	232.2	14,200*	68.1	232.1	11,900*	71.0	228.6	7,900*
3	60	120	62.1	227.2	13,100*	65.5	227.2	10,300*	68.4	223.5	7,300*
	60	130	59.5	221.5	12,200*	62.8	221.6	8,900*	65.7	217.8	6,800*
	60	140	56.8	215.2	11,400*	60.1	215.4	8,300*	62.9	211.5	6,200*
			55.0		,	""		5,500	52.5		0,200

						Jib .	Angle to E	Boom			
		Jib		0 D	egrees		15 De	grees		30 Deg	grees
Boom Length (feet)	Jib Length (feet)	Load Radius (feet)	Boom Angle (degree)	Jib Pt. Height (feet)	Jib Capacity (lbs.)	Boom Angle (degree)	Jib Pt. Height (feet)	Jib Capacity (lbs.)	Boom Angle (degree)	Jib Pt. Height (feet)	Jib Capacity (lbs.)
	60	150	54.0	208.3	10,200	57.3	208.5	7,800*	60.0	204.4	5,700*
	60	160	51.1	200.6	8,900*	54.4	200.8	7,200*	57.0	196.5	5,100*
	60	170	48.1	192.0	7,900	51.3	192.2	6,600*	53.8	187.7	4,500*
	60	180	44.9	182.5	6,900	48.1	182.7	5,900*	50.5	177.8	4,100*
190'	60	190	41.6	171.8	6,100	44.7	172.0	5,700*	47.0	166.7	3,700*
(57.91 m)	60	200	38.0	159.7	5,300	41.1	159.8	5,500*			
	60	210	34.1	145.9	4,600	37.1	145.9	4,900			
	60 60	220 230	29.8 24.7	129.8 110.4	4,000 3,400						
	70	50	79.6	262.5	18,800*						
	70	60	77.3	260.4	18,200*						
	70	70	75.1	258.0	17,600*	79.0	257.7	15,400*			
	70	80	72.8	255.1	16,300*	76.7	254.9	14,300*			
	70	90	70.4	251.8	14,800*	74.3	251.7	13,200*	77.8	248.0	9,000*
	70	100	68.1	248.0	13,600*	71.9	248.0	12,200*	75.4	244.2	7,900*
	70	110	65.7	243.7	12,500*	69.5	243.8	11,300*	72.9	240.0	7,400*
	70	120	63.2	238.9	11,500*	67.1	239.1	10,200*	70.4	235.2	6,800*
1001	70	130	60.7	233.6	10,600*	64.6	233.8	9,100*	67.8	229.9 223.9	5,900* 5,200*
190'	70	140	58.2	227.7	9,900* 9,100*	62.0	228.0 221.5	7,900* 7,400*	65.2 62.4	217.3	5,200* 4,600*
(57.91 m)	70	150 160	55.6 52.8	221.2 213.9	9,100* 8,500*	59.3 56.6	214.4	6,800*	59.6	209.9	4,100*
	70 70	170	50.0	206.0	7,900*	53.7	206.4	6,300*	56.6	201.7	3,600*
	70	180	47.1	197.1	7,000	50.7	197.6	5,700*	53.6	192.6	3,300*
	70	190	44.0	187.3	6,100	47.6	187.8	5,000*	50.3	182.4	2,900*
	70	200	40.7	176.3	5,400	44.3	176.7	4,800*	46.8	170.8	2,700*
	70	210	37.2	164.0	4,700	40.7	164.3	4,400*			
	70	220	33.4	149.8	4,100	36.8	150.0	4,100*			
	70	230	29.2	133.4	3,500	32.5	133.2	3,700			
	70	240	24.3	113.5	3,000						
	30	50	78.7	242.1	29,600*						
	30	60	76.2	239.8	28,900*	78.1	239.5	26,000*	79.7	237.5	21,600*
	30	70	73.8	237.1	28,200*	75.6	236.9	25,300*	77.2	234.9	20,500*
	30	80	71.3	234.0	26,500*	73.1	233.7	24,700*	74.6	231.8	19,500*
	30	90	68.7	230.3	23,100	70.5	230.1	22,700*	72.0	228.1	18,600*
	30	100	66.1	226.1	19,700	67.9	226.0	19,400*	69.4	224.0	16,900*
	30	110	63.5	221.4 216.1	16,800 14,400	65.3 62.6	221.3 216.1	17,400 14,900	66.7 64.0	219.2 213.9	15,000* 13,100*
210'	30 30	120 130	60.8 58.0	210.1	12,400	59.8	210.1	12,800	61.1	207.9	11,700*
(64.01 m)	1	140	55.2	203.6	10,700	56.9	203.6	11,100	58.2	201.2	10,500*
(04.01 111)	30	150	52.2	196.2	9,300	53.9	196.2	9,600	55.2	193.8	9,400*
	30	160	49.1	188.0	8,000	50.8	188.0	8,300	52.0	185.4	8,500
	30	170	45.9	178.8	6,900	47.5	178.8	7,200	48.7	176.1	7,400
	30	180	42.5	168.5	5,900	44.1	168.5	6,200			
	30	190	38.8	156.9	5,100	40.4	156.8	5,300			
	30	200	34.8	143.5	4,300	36.4	143.3	4,500			
	30	210	30.4	127.8	3,600		ļ				
	30	220	25.3	108.9	3,000						
	40	50	79.2	252.1	26,500*						
	40	60	76.8	249.9	25,900*	79.1	249.4	23,300*			
	40	70	74.4	247.3	25,300*	76.8	246.8	22,300*	78.8	244.2	16,700*
210'	40	80	72.0	244.2	24,600*	74.3	243.8	21,000*	76.4	241.2	15,900*
(64.01 m)		90	69.6	240.7	21,000*	71.9	240.3	19,500*	73.9	237.7	15,200*
	40	100	67.2	236.7	18,900*	69.4	236.4	17,400*	71.4	233.7	14,300*
	40	110	64.6	232.2	16,900	66.9	231.9	15,400*	68.8	229.2	12,500*

						Jib .	Angle to E	Boom			
		Jib		0 De	egrees		15 De			30 Deg	
Boom	Jib	Load	Boom	Jib Pt.	Jib	Boom	Jib Pt.	Jib	Boom	Jib Pt.	Jib
.ength feet)	Length (feet)	Radius (feet)	Angle (degree)	Height (feet)	Capacity (lbs.)	Angle (degree)	Height (feet)	Capacity (lbs.)	Angle (degree)	Height (feet)	Capacity (lbs.)
	40	120	62.1	227.1	14,500	64.3	226.9	14,000*	66.2	224.1	11,000*
	40	130	59.5	221.4	12,500	61.7	221.3	12,500*	63.5	218.4	9,700*
	40	140	56.8	215.2	10,900	59.0	215.1	11,200*	60.7	212.1	8,600*
	40	150	54.0	208.2	9,400	56.2	208.1	9,900	57.9	205.0	7,800*
	40	160	51.1	200.5	8,100	53.3	200.4	8,600	54.9	197.2	6,900*
210'	40	170	48.1	191.9	7,100	50.2	191.9	7,400	51.8	188.4	6,200*
(64.01 m)	40	180	44.9	182.4	6,100	47.0	182.3	6,400	48.5	178.6	5,600*
	40	190	41.6	171.7	5,200	43.7	171.6	5,500			
	40	200	38.0	159.6	4,500	40.0	159.5	4,700			
	40	210	34.1	145.8	3,800	36.1	145.6	4,000			
	40	220	29.8	129.7	3,100						
	40	230	24.7	110.2	2,600						
	50	50	79.6	262.2	24,000*						
	50	60	77.3	260.1	23,400*						
	50	70	75.1	257.6	22,700*	77.8	257.0	19,500*			
	50	80	72.8	254.6	20,300*	75.5	254.2	18,200*	78.0	251.0	12,800*
	50	90	70.4	251.3	18,800*	73.2	250.9	16,900*	75.6	247.7	12,000*
	50	100	68.1	247.4	17,300*	70.8	247.1 242.8	15,700* 14,000*	73.2	243.9	11,400*
	50 50	110 120	65.7 63.2	243.1 238.2	15,700* 14,000*	68.4 66.0	238.1	12,500*	70.8 68.3	239.6 234.7	10,400* 8,900*
	50	130	60.7	232.9	12,700	63.4	232.7	11,000*	65.7	229.3	7,900*
210'	50	140	58.2	226.9	11,000	60.9	226.8	9,900*	63.1	223.3	7,900*
(64.01 m)	50	150	55.6	220.3	9,500	58.2	220.3	9,900*	60.3	216.7	6,200*
04.01 111)	50	160	52.8	213.1	8,300	55.5	213.1	7,900*	57.5	209.3	5,600*
	50	170	50.0	205.0	7,200	52.6	205.0	7,100*	54.6	201.1	5,000*
	50	180	47.1	196.1	6,200	49.7	196.2	6,500*	51.6	192.0	4,400*
	50	190	44.0	186.3	5,300	46.5	186.3	5,700	48.3	181.8	4,000*
	50	200	40.7	175.2	4,600	43.2	175.2	4,900			
	50	210	37.2	162.8	3,900	39.7	162.7	4,200			
	50	220	33.4	148.6	3,300	35.8	148.4	3,500			
	50	230	29.2	132.1	2,700						
	50	240	24.3	112.2	2,200	١					
	60	50	80.0	272.5	21,600*						
	60	60	77.8	270.5	21,100*			***************************************		·····	•••••
	60	70	75.6	268.1	19,600*	78.9	267.5	17,200*		·····	
	60	80	73.4	265.2	18,000*	76.6	264.8	16,000*	79.5	261.3	10,800*
	60	90	71.2	262.0	16,500*	74.4	261.7	14,800*	77.3	258.1	9,400*
	60	100	68.9	258.3	15,200*	72.1	258.1	13,800*	74.9	254.5	8,600*
	60	110	66.6	254.2	14,100*	69.8	254.0	12,400*	72.6	250.4	8,200*
	60	120	64.3	249.6	12,900*	67.5	249.5	10,900*	70.2	245.8	7,400*
2461	60	130	61.9	244.5	11,500*	65.1	244.5	9,700*	67.7	240.7	6,500*
210'	60	140	59.5	238.8	10,400*	62.6	238.9	8,600*	65.2	235.0	5,700*
(64.01 m)	60 60	150 160	57.0	232.6	9,300*	60.1	232.7 225.9	7,800*	62.6	228.7	5,100*
	60 60	170	54.4 51.8	225.7 218.2	8,400 7,300	57.5 54.8	225.9	6,900* 6,300*	60.0 57.2	221.7 214.0	4,500* 4,000*
	60	180	49.0	209.9	6,300	52.0	210.4	5,700*	54.4	205.5	3,600*
	60	190	46.2	200.7	5,400	49.1	200.9	5,100*	51.3	196.0	3,300*
	60	200	43.1	190.5	4,700	46.1	190.7	4,700*	48.2	185.5	2,900*
	60	210	39.9	179.2	4,000	42.8	179.3	4,300*			_,,,,,,,
	60	220	36.5	166.4	3,400	39.4	166.5	3,700		·····t	•••••
	60	230	32.8	151.9	2,800	35.5	151.7	3,100			
	60	240	28.6	135.0	2,300			ff			
210'	70	60	78.2	280.9	18,500*				1		
	, ,		, ט.ב	200.0	. 0,000	1	L				

						Jib /	Angle to E	Boom			
		Jib		0 D	egrees		15 De	grees		30 Deg	rees
Boom Length (feet)	Jib Length (feet)	Load Radius (feet)	Boom Angle (degree)	Jib Pt. Height (feet)	Jib Capacity (lbs.)	Boom Angle (degree)	Jib Pt. Height (feet)	Jib Capacity (lbs.)	Boom Angle (degree)	Jib Pt. Height (feet)	Jib Capacity (lbs.)
	70	80	74.0	276.0	16,100*	77.7	275.7	14,200*			
	70	90	71.9	272.9	14,800*	75.5	272.7	13,100*	78.8	268.9	9,300*
	70	100	69.7	269.4	13,600*	73.3	269.3	12,100*	76.5	265.5	8,200*
	70	110	67.5	265.5	12,500*	71.1	265.5	10,800*	74.3	261.6	7,100*
	70	120	65.3	261.1	11,500*	68.9	261.2	9,600*	72.0	257.3	6,100*
	70	130	63.0	256.3	10,600*	66.6	256.4	8,500*	69.6	252.4	5,400*
	70	140	60.7	250.9	9,400*	64.2	251.1	7,600*	67.2	247.0	4,700*
210'	70	150	58.3	245.0	8,400*	61.8	245.3	6,800*	64.8	241.1	4,100*
(64.01 m)	70	160	55.9	238.5	7,600*	59.4	238.9	6,000*	62.2	234.5	3,600*
	70	170	53.4	231.4	6,900*	56.8	231.8	5,500*	59.6	227.3	3,300*
	70	180	50.8	223.6	6,300*	54.2	224.1	4,900*	56.9	219.3	2,900*
	70	190	48.1	215.1	5,500	51.5	215.5	4,500*	54.1	210.5	2,600*
	70	200	45.3	205.6	4,700	48.6	206.1	4,000*	51.1	200.7	2,400*
	70	210	42.3	195.2	4,100	45.6	195.6	3,700*	48.0	189.7	2,100*
	70	220	39.2	183.6	3,400	42.5	183.9	3,400*			
	70	230	35.8	170.6	2,900	39.0	170.7	3,100*			
	70	240	32.2	155.7	2,300	35.3	155.7	2,600			

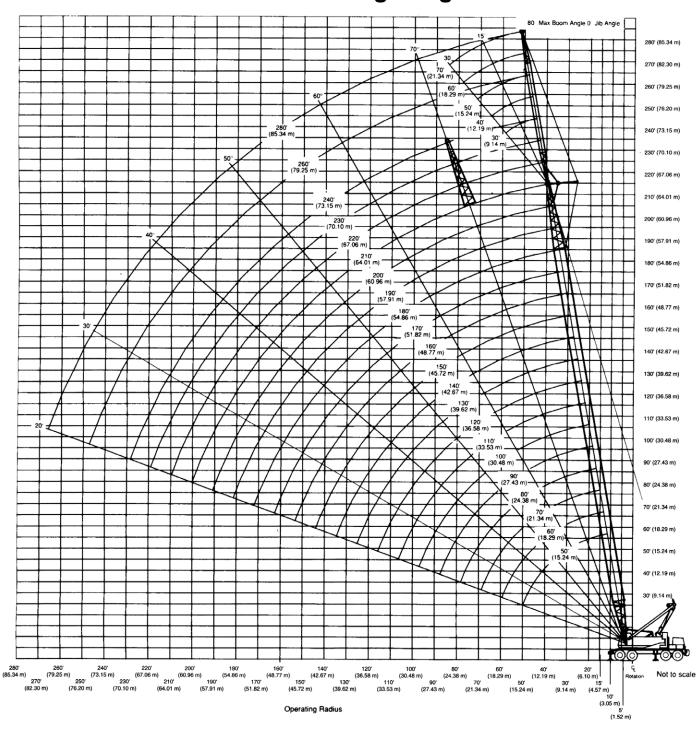
Jib Capacity Notes

- Capacities are shown in pounds and are the maximum allowable. Capacities are based on machine standing level on firm supporting surface under ideal job conditions. Capacities are not more than 85% of the tipping loads unless marked with an asterisk (*).
 - a. Asterisk indicates capacities are based on factors other than those which would cause a tipping condition.
- Capacities are for 360° swing on five outrigger jacks.
- Capacities are limited to a Link-Belt 62" x 70" (1.57 x 1.78 m) open throat tubular boom, live mast and a Link-Belt 15-ton (13.6 t), 30" x 36" (.76 x .91 m) cross section tubular jib with a 12' 7-5/8" (3.85 m) high jib strut properly assembled.

- Do not swing over side until all four outrigger beams are fully extended, all five jacks are extended, all tires are clear of the ground and machine is properly leveled on a firm supporting surface.
- Two parts of 7/8" (22 mm) diameter type "N" or "RB" wire rope is required for maximum lift.
- Capacities are for 30' (9.14 m), 40' (12.19 m), 50' (15.24 m), 60' (18.29 m), and 70' (21.34 m) jib lengths only.
- A jib cannot be used on the open throat boom that is longer than 210' (64.01 m).
- 8. The least stable condition is over the side.

- A deduction must be made from the jib capacities for weight of hook block, hook, sling, grapple, load weighing devices, etc.
- 10. When using main hook, while jib is attached, reduce boom capacities by the following values:
- a. 30' (9.14 m) jib 2,200 lbs. (998 kg)
- b. 40' (12.19 m) jib 2,500 lbs. (1 134 kg)
- c. 50' (15.24 m) jib 2,900 lbs. (1 315 kg)
- d. 60' (18.29 m) jib 3,200 lbs. (1 452 kg)
- e. 70' (21.34 m) jib 3,500 lbs. (1 588 kg)
- Refer to all notes in applicable Crane Rating Manual in addition to these notes.
- Capacities apply only to the machine as originally manufactured and normally equipped by Link-Belt Construction Equipment Company.

Tube Boom + Jib Working Range



WIRE ROPE CAPACITY CHART

Parts	7/8	8"	N-4						
of Line	Type N	Type RB	Notes						
1	22,700	17,520*	Capacities shown are in						
2	45,400	35,040	pounds and working- loads must not ex- ceed the ratings on						
3	68,100	52,560	the capacity charts in this Crane Rating						
4	90,800	70,080	Manual.						
5	113,500	87,600	Study Operator's Manual for wire rope inspec-						
6	136,200	105,120	tion procedures.						
7	158,900	122,640							
8	181,600	140,160							
9	204,300	157,680							
10	227,000	175,200							
11	249,700	192,720							
12	272,400	210,240							
13	295,100	227,760							
14	317,800	245,280							
LBCE Type	Description								
N	6 X 25 (6 X 19 Class) – Filler Wire – Extra Improved Plow Steel – Preformed – I.W.R.C. – Right Lay – Regular Lay – SF = 3.5:1								
RB		Extra Improved Plow Steel – Preform	ned Right						
	Lay – Regular Lay. Swaged – SF = 5:1								
* Use o	of swivel end with 1 part of line is not r	recommended.							